Journal of Experimental Psychology: Learning, Memory, and Cognition

Carving Executive Control at Its Joints: Working Memory Capacity Predicts Stimulus-Stimulus, But Not Stimulus-Response, Conflict

Matt E. Meier and Michael J. Kane
Online First Publication, June 29, 2015. http://dx.doi.org/10.1037/xlm0000147

CITATION

Meier, M. E., & Kane, M. J. (2015, June 29). Carving Executive Control at Its Joints: Working Memory Capacity Predicts Stimulus–Stimulus, But Not Stimulus–Response, Conflict. *Journal of Experimental Psychology: Learning, Memory, and Cognition*. Advance online publication. http://dx.doi.org/10.1037/xlm0000147

Carving Executive Control at Its Joints: Working Memory Capacity Predicts Stimulus–Stimulus, But Not Stimulus–Response, Conflict

Matt E. Meier and Michael J. Kane University of North Carolina at Greensboro

Three experiments examined the relation between working memory capacity (WMC) and 2 different forms of cognitive conflict: stimulus-stimulus (S-S) and stimulus-response (S-R) interference. Our goal was to test whether WMC's relation to conflict-task performance is mediated by stimulus-identification processes (captured by S-S conflict), response-selection processes (captured by S-R conflict), or both. In Experiment 1, subjects completed a single task presenting both S-S and S-R conflict trials, plus trials that combined the 2 conflict types. We limited ostensible goal-maintenance contributions to performance by requiring the same goal for all trial types and by presenting frequent conflict trials that reinforced the goal. WMC predicted resolution of S-S conflict as expected: Higher WMC subjects showed reduced response time interference. Although WMC also predicted S-R interference, here, higher WMC subjects showed increased error interference. Experiment 2A replicated these results in a version of the conflict task without combined S-S/S-R trials. Experiment 2B increased the proportion of congruent (nonconflict) trials to promote reliance on goal-maintenance processes. Here, higher WMC subjects resolved both S-S and S-R conflict more successfully than did lower WMC subjects. The results were consistent with Kane and Engle's (2003) 2-factor theory of cognitive control, according to which WMC predicts executive-task performance through goal-maintenance and conflict-resolution processes. However, the present results add specificity to the account by suggesting that higher WMC subjects better resolve cognitive conflict because they more efficiently select relevant stimulus features against irrelevant, distracting ones.

Keywords: working memory capacity, executive control, cognitive control, interference, individual differences

Our initial specification of the central executive was so vague as to serve as little more than a ragbag into which could be stuffed all the complex strategy selection, planning, and retrieval checking that clearly goes on when subjects perform even the apparently simple digit span task. This still seems a sensible way of starting to explore working memory, as it accepts the complexities and the ultimate need to explain them, while concentrating on analyzing the simpler and presumably more tractable slave systems.

-(Baddeley, 1996, p. 6)

Matt E. Meier and Michael J. Kane, Department of Psychology, University of North Carolina at Greensboro.

Matt E. Meier is now at Department of Psychology, Western Carolina University

Portions of this work were supported by National Institutes of Mental Health (NIMH) Award R15MH09377101. The content is solely the responsibility of the authors and does not necessarily represent the official views of the NIMH.

We are grateful to Tracy Aumon, Jason Bostic, Laura Cook, Paul Grey, Caitlin Grindall, Nick Hiatt, Jeff Love, Lauren McCarthy, Lauren Richardson, Bridget Smeekens, James Smith, and Luz Toribio for their assistance with data collection for this project.

Correspondence correspondence this article should be addressed to either Matt E. Meier, Department of Psychology, Room 302G, Killian Building, Western Carolina University, Cullowhee, NC 28723, or Michael J. Kane, Department of Psychology, P.O. Box 26170, University of North Carolina at Greensboro, Greensboro, NC 27402-6170. E-mail: mmeier@wcu.edu or mjkane@uncg.edu

Working memory's "executive" processes are typically characterized as general-purpose mechanisms that control and coordinate the activities of subordinate brain networks in the service of complex, goal-directed behavior (e.g., Baddeley, 1986; Norman & Shallice, 1986). As Baddeley (1996) recognized, however, such broad characterizations may offer little more than an ill-specified homunculus that masks the extent of ignorance about the selfregulation of cognition and behavior (see also Burgess, 1997; Towse & Houston-Price, 2001). The present work takes a combined psychometric-experimental approach toward incrementally specifying the nature of executive control and its contribution to working memory capacity (WMC). Our logic follows Cronbach (1957) and Underwood (1975) in suggesting that psychological theories can be developed and tested by considering individual differences in the constructs of interest, especially in the ways that they interact with experimental treatments and elicit patterns of convergent and discriminant validity in their selective associations with other constructs (Campbell & Fiske, 1959; Cronbach & Meehl, 1955; Kosslyn et al., 2002; Vogel & Awh, 2008). In order to specify the central executive's nomological network, then, we seek its correlational boundary conditions. That is, we explore whether individual differences in WMC are differentially associated with the control processes elicited by distinct forms of cognitive conflict.

Fractionating the Central Executive

Our approach has some parallels to the fruitful research program initiated by Miyake et al. (2000) into the "unity and

diversity" of executive functions thought to be linked to the brain's frontal lobes (for a review, see Miyake & Friedman, 2012). Their correlational studies have used latent-variable, factor analytic techniques to indicate the individual-differences variance that is shared versus not shared among theoretically derived cognitive and neuropsychological tasks (i.e., to demonstrate both convergent and discriminant validity). Three broad domains, or factors, of executive functions have thus been identified: inhibiting, switching, and memory updating. These factors are partially dissociable in their correlations with one another and in their differential predictions of cognitive and behavioral outcomes (e.g., Friedman et al., 2006, 2007), indicating that the executive control construct is not monolithic. At the same time, all three factors also share considerable common variance, and this common executive factor is highly heritable and strongly predicts intelligence and externalizing behavior problems, indicating some domain general mechanisms of cognitive control (Friedman et al., 2008; Miyake & Friedman, 2012; Young et al., 2009). Of most importance here, this line of "unity and diversity" work began from relatively informal, descriptive conceptions of executive functions and, through individual-differences findings alone, has progressed to facilitate the preliminary development of formal theoretical models to instantiate different control processes (e.g., Chatham et al., 2011).

Although similarly relying on individual-differences analyses, the present study more narrowly examines how normal variation in WMC, as assessed by complex memory span tasks, responds to different experimental manipulations of conflict within a single response-time (reaction time [RT]) task. Complex span tasks require subjects to immediately recall short lists of items that are interleaved with an unrelated processing task. These tasks are of theoretical interest because their performance predicts a variety of important cognitive capabilities, such as reading comprehension (e.g., Daneman & Carpenter, 1980; McVay & Kane, 2012a), learning (Kyllonen & Stephens, 1990; Shute, 1991), multitasking (e.g., Bühner, König, Pick, & Krumm, 2006; Hambrick, Oswald, Darowski, Rench, & Brou, 2010), and reasoning through novel intellectual problems (e.g., Kane, Hambrick, & Conway, 2005; Oberauer, Schulze, Wilhelm, & Süß, 2005). As well, normal variation in WMC predicts how well people perform seemingly simple attention-control tasks, such as dichotic listening and antisaccade (e.g., Colflesh & Conway, 2007; Conway, Cowan, & Bunting, 2001; Kane, Bleckley, Conway, & Engle, 2001; Unsworth, Schrock, & Engle, 2004). The apparent generality of WMC's predictive power, and its association with lower level attention capabilities, has led some theorists to propose that a small number of domain-free attention or executive functions largely drive WMC variation and its covariation with other abilities (e.g., Barrouillet & Camos, 2012; Engle & Kane, 2003; Hasher, Lustig, & Zacks, 2007).

Consistent with the Miyake and Friedman "unity and diversity" findings described above (e.g., Miyake et al., 2000; Miyake & Friedman, 2012), however, recent individual-differences research indicates that WMC variation and covariation may fundamentally reflect a number of core abilities beyond attention control (e.g., Shipstead, Lindsey, Marshall, & Engle, 2014; Unsworth & Engle, 2007a, 2007b; Unsworth & Spillers, 2010), and also that WMC correlates

selectively with only some attentional-control processes and not others. Many studies have yielded associations between WMC measures and attention tasks that elicit some form of conflict between target versus distractor stimuli, or between habitual versus required responses (e.g., Ahmed & de Fockert, 2012; Bleckley, Durso, Crutchfield, Engle, & Khanna, 2003; Colzato, Spapé, Pannebakker, & Hommel, 2007; Conway et al., 2001; Heitz & Engle, 2007; Hutchison, 2011; Kane & Engle, 2003; Long & Prat, 2002; McVay & Kane, 2009, 2012b; Meier & Kane, 2013; Morey et al., 2012; Redick & Engle, 2006; Unsworth et al., 2004; but see Keye, Wilhelm, Oberauer, & van Ravenzwaaij, 2009; Redick, Calvo, Gay, & Engle, 2011). In sharp contrast, WMC does not appear to correlate with performance of prototypical visual search tasks—even those thought to involve top-down influences (Kane, Poole, Tuholski, & Engle, 2006; Poole & Kane, 2009; Sobel, Gerrie, Poole, & Kane, 2007; but see Anderson, Vogel, & Awh, 2013)—unless those tasks require constraining search to only particular locations or subtle stimulus dimensions (Poole & Kane, 2009; Sobel et al., 2007). Similarly, in the auditory domain, a meta-analysis conducted by Sörqvist, Marsh, and Nöstl (2013) suggests a dissociation between WMC variation and two types of auditory distraction. WMC appears to be uniquely related to oddball auditory distractions (with higher WMC subjects showing less of a cost to the oddball distraction), but it does not correlate with susceptibility to more continuous forms of auditory distraction.

So, WMC does not predict performance in all varieties of attention-control tasks. We view findings like these, which point to the discriminant validity of WMC, as being especially important for specifying the executive-control construct. Through an inductive process of identifying boundary conditions to the association between WMC and attention control, we may eventually reverse-engineer the central executive (at least in part) to gain traction regarding the specific control processes it encompasses and how these processes relate to broader cognitive abilities.

Specifying the Executive Attention Account of WMC

In addition to the attentional control tasks mentioned above that are sensitive to WMC variation (i.e., dichotic listening, antisaccade, constrained search, and auditory distraction), research into the executive attention account of WMC has focused on the relation between WMC measures and executive-control tasks that elicit cognitive conflict, such as Stroop (1935) and flanker (Eriksen & Eriksen, 1974) tasks. These tasks demand control, in part, by requiring the flexible regulation of behavior in the pursuit of endogenous goals (Egner, 2008), typically by presenting subjects with multiple sources of information, some task-relevant and some irrelevant. When relevant and irrelevant task information elicit competing responses, cognitive conflict is generated. The general pattern of results from investigations of the relation between WMC and cognitive control is that the higher the subject's WMC, the better he or she performs on cognitive control measures. According to the executive attention account (Engle & Kane, 2003; Kane & Engle, 2003; Kane, Conway, Hambrick, & Engle, 2007; Unsworth, Spillers, Brewer, & McMillan, 2011), WMC counters interference in two ways: proactively keeping task goals accessible (i.e., resisting lapses of attention) and reactively resolving cognitive conflict (i.e., resolve interference online). Here, we are primarily focused on the latter factor of in-the-moment conflict resolution.

Executive control (or "cognitive control") is a broad, arguably ambiguous construct (Braver, Gray, & Burgess, 2007; Funes, Lupianez, & Humphrey, 2010b) that refers to mental processes ostensibly operating from perception to action. Therefore, linking WMC to cognitive control allows WMC many possible entry points into information processing. To move WMC theory forward, we must further specify how WMC works to resolve cognitive conflict. To understand how WMC impacts performance (and to better understand cognitive control, itself), it should be helpful to decompose cognitive-control tasks into subcomponents that more clearly map onto aspects (or stages) of information processing, analogous to Baddeley's (1996) call and effort to "fractionate" the central executive component of the working memory system.

The Dimensional Overlap Taxonomy

Kornblum's dimensional overlap taxonomy (Kornblum, 1992; Kornblum, Hasbroucq, & Osman, 1990) provides a potential blueprint for decomposing cognitive-control tasks into separable processing elements. Tasks that provide conflicting information about which stimulus is the target or which response is to be made on a given trial are often called cognitive-control tasks because control is presumably needed to counter the interference elicited by the conflicting information. According to Kornblum, the strength of the conflict experienced by a subject is the result of the degree to which opposing task dimensions overlap. Here, overlap refers to how perceptually, conceptually, or structurally similar the sets (i.e., the entire stimulus and response sets) and the elements (i.e., individual items within the stimulus and response sets) are to one another (Kornblum & Lee, 1995). That is, the more overlap there is among conflicting task sets and elements, the more the irrelevant task element (i.e., the feature that provides information that will lead to an incorrect response) will disrupt performance.

Kornblum's dimensional overlap taxonomy distinguishes choice-RT tasks based not on conflict strength, but rather on the task dimensions that provide the conflicting information. Conflict may arise between relevant and irrelevant stimulus dimensions (*stimulus–stimulus*, or *S-S conflict*), between irrelevant stimulus dimensions and relevant response dimensions (*stimulus–response*, or *S-R conflict*), or between irrelevant stimulus dimensions and both relevant stimulus and response dimensions (*S-S plus S-R conflict*). Information processing is often characterized by at least three broad (and further decomposable) stages: stimulus identification, response selection, and motor execution (e.g., Proctor & Vu, 2003). Accordingly, different types and combinations of dimensional overlap create different processing problems: S-S conflict impedes stimulus selection and/or identification, whereas S-R conflict interferes with response selection and/or motor execution.

To test whether S-S and S-R conflicts are independent of each other, Kornblum (1994) had subjects respond to stimuli that varied on relevant stimulus, irrelevant stimulus, and response dimensions. Color words or neutral words appeared in the center of a rectangle, which was divided into colored (red or green) and dark halves. The color of the rectangle was the relevant stimulus dimension, the words were irrelevant stimulus dimensions and the side of rectangle.

gle that was colored (left, right, top, and bottom) was also an irrelevant stimulus dimension. Subjects responded to color by pressing left or right keys (e.g., left key for a red patch), and completed four conflict-type blocks: pure S-S (color word was congruent or incongruent with the color patch; the color patch was presented on the top or bottom of the rectangle, making these neutral trials on the S-R dimension), pure S-R (color patch location was congruent or incongruent with the left-right response; the words were color-neutral), mixed S-S and S-R (presenting both S-S-only and S-R-only trials), and a combined-type S-S/S-R block where the irrelevant stimulus dimension overlapped with both the relevant stimulus dimension and the response (e.g., trials presenting a red color patch on right side of the rectangle [when a left response is called for] and the word GREEN in the rectangle's center). Kornblum found that S-S and S-R effects were additive on trials that contained both and interpreted this as support for independence of S-S and S-R conflict (but see Hommel, 1997).

Additional behavioral evidence for the utility of the dimensional overlap taxonomy comes from investigations of congruencysequence effects, in which the prior trial's congruency modifies the magnitude of the present trial's congruency effect (Funes, Lupianez, & Humphrey, 2010a, 2010b). Subjects performed series of mixed S-S and S-R trials (mixed with congruent trials presenting no conflict). Carryover effects of control were conflict-specific: S-S interference was reduced after incongruent S-S trials but not after incongruent S-R trials (and vice versa), suggesting that the control processes initiated by the preceding incongruent trial were specialized for responding to that particular type of conflict (see also Verbruggen, Liefooghe, Notebaert, & Vandierendonck, 2005, Experiment 2). Time-course data also suggest distinct origins for S-S and S-R conflict, as S-R interference tends to decrease as RTs get longer, whereas S-S interference tends to increase with increasing RTs (Pratte, Rouder, Morey, & Feng, 2010). Finally, neuroimaging data further suggest S-S versus S-R dissociations, with hemodynamic responses in parietal cortex areas particularly associated with S-S conflict, and activity in the motor cortex more strongly associated with S-R conflict (Egner, Delano, & Hirsch, 2007; Liston, Matalon, Hare, Davidson, & Casey, 2006; Liu, Banich, Jacobson, & Tanabe, 2004). Here, then, we propose that the dimensional overlap taxonomy may help specify the executivecontrol processes that are related to WMC.

Dimensional Overlap and WMC

Higher WMC subjects resolve interference from Stroop colorwords a bit more quickly than do lower WMC subjects in tasks that present a high proportion of incongruent trials (Kane & Engle, 2003; Long & Prat, 2002; Meier & Kane, 2013). These findings suggest that WMC affects performance, in part, through conflict-resolution processes (the accuracy advantage that higher WMC subjects in low-incongruency Stroop tasks is argued to reflect, in part, goal-maintenance abilities; e.g., Hutchison, 2011; Kane & Engle, 2003). According to the dimensional overlap taxonomy, the color-word Stroop task presents both S-S and S-R conflict: The irrelevant stimulus dimension (word identity) overlaps with both the relevant stimulus dimension (word color; S-S conflict) and the response dimension (naming the color aloud; S-R conflict). Given the Stroop task's complex structure involving both S-S and S-R conflict, prior WMC-related findings have an ambiguous locus.

That is, it is unclear if stimulus-selection and identification processes, or response-selection processes, or both, enable higher WMC subjects to achieve superior performance to lower WMC subjects.

Some light may be shed on the contributions of stimulus selection by examining WMC correlations with purer S-S interference tasks. In fact, higher WMC subjects exhibit less interference from conflicting task elements in an Eriksen-type flanker task than do lower WMC subjects (Heitz & Engle, 2007; Redick & Engle, 2006; but see Keye et al., 2009). In the Kornblum taxonomy, the typical flanker task is an S-S conflict task, because conflict is generated when response-irrelevant stimulus information (i.e., flankers) provides information opposed to the information carried by the target representation. Here, it is argued that the conflict is generated by the overlap and conflicting nature of relevant and irrelevant stimulus features. The data thus suggest that higher WMC subjects achieve better cognitive control, in part, because they are better able to resolve conflict between stimulus dimensions than are lower WMC subjects. In this scenario, higher WMC subjects could either be inhibiting the irrelevant stimulus dimensions (Hasher et al., 2007) or amplifying the relevant stimulus dimensions early on in the information processing sequence (Egner & Hirsch, 2005).

However, we cannot yet be sure that higher WMC subjects' superior flanker performance is the result of better S-S interference resolution. It remains possible that, at stimulus identification and selection, both lower and higher WMC subjects allow the same information (both task relevant and conflicting) into the processing stream, but then higher WMC subjects are better able to resolve the conflict at the subsequent response-selection stage (perhaps by better suppressing conflict stimulus information through inhibition at a later processing stage; Ridderinkhof, van den Wildenberg, Wijnen, & Burle, 2004). Stated differently, although conflict originates in an S-S task from the overlapping stimulus dimensions between targets and distractors, performance differences can be achieved by either blocking this conflicting information from further processing (i.e., "early," at stimulus identification and selection) or by more efficiently resolving the resulting conflict from the distractor information after it has entered the system (i.e., "late," at response selection). This ambiguity is the product of the information-processing sequence where stimulus-identification processes must happen before response-selection processes. Therefore, by exclusively examining individual differences in a traditional flanker task, we still cannot determine what higher WMC subjects do to achieve their superior performance. It should also be noted that in recent work, Keye et al. (2009) reported null relations between WMC and interference in flanker tasks, and so earlier work on WMC-flanker task performance may have overestimated their association.

In order to most effectively discriminate between the contributions of stimulus-identification and response-selection processes to the associations between WMC and conflict tasks, we should compare conflict performance on S-S-type trials to performance on trials that only present S-R interference. Then, via subtractive logic (Donders, 1868/1969), we may judge how WMC impacts performance. More precisely, if WMC-related differences were found in an S-S conflict task, but not in a task that presents interference only at the response selection phase (S-R task), it would suggest that

WMC affects performance prior to the response-selection—most likely during the stimulus identification or selection processes.

According to the Kornblum taxonomy, one way to assess S-R conflict is via the Simon effect (Simon & Small, 1969), which reflects the overlap between the irrelevant stimulus dimension and the response. The Simon effect is typically demonstrated in tasks where subjects push a right- or left-positioned key depending on the identity of the stimulus (e.g., circle or square), and the stimulus is either presented on the left or right side of the screen. S-R conflict is produced because the stimulus location is coded as left or right and so is the response: If the stimulus is on left side of the screen, the "left" response is primed, which causes interference when the relevant dimension of the stimulus actually indicates a right response. The irrelevant stimulus location and the relevant stimulus dimension (usually the shape or color of a single object) do not overlap, so there is no opportunity for conflict between these stimulus elements (i.e., there is no S-S interference). Considerable behavioral evidence indicates that that the Simon effect involves response selection and not stimulus identification (Acosta & Simon, 1976; Mewaldt, Connelly, & Simon, 1980; Simon, 1982; Simon, Acosta, Mewaldt, & Speidel, 1976; Van der Molen & Keuss, 1981). For example, degrading the quality of visual stimuli, which should affect stimulus identification, does not affect the magnitude of the Simon effect (Acosta & Simon, 1976), but the size of the to-be-executed response set executed does (Mewaldt et al., 1980). Therefore, the Simon task seems to provide a relatively pure window into the response-selection stage of information

The evidence for WMC predicting performance in Simon tasks is mixed and limited (and seemingly more limited than that described above connecting WMC to tasks involving S-S conflict). WMC is uncorrelated with Simon effects in RTs when trials are 50% congruent (Keye et al., 2009; Weldon, Mushlin, Kim, & Sohn, 2013) and 75% congruent (Miller, Watson, & Strayer, 2012, who also found no WMC effect on Simon-task errors). In an 80% congruent task, however, Weldon et al. (2013) observed a modest correlation between WMC and the Simon RT effects (r = -.22). It is notable that Weldon et al. only observed a significant WMC association in a Simon task with a high proportion of congruent trials. Optimal performance on incongruent trials in high proportion-congruency conditions puts a premium on the ability to maintain the goal of the task because on the frequent congruent trials, correct responding can be achieved by either attending to the goal-mandated target or irrelevant information (Kane & Engle, 2003). In this context, the goal is infrequently reinforced by incongruent trials, which results in slowed or erroneous responding by subjects who have not adequately maintained the task goal. WMC effects in high-congruency contexts may therefore have little to do with in-the-moment conflict resolution; WMC effects in high-congruency contexts may therefore have little to do with in-the-moment conflict resolution. In any case, the lack of a relation between WMC and Simon effects under normal task conditions suggests that WMC is not (or is only weakly) related to performance in tasks that provide only response-related conflict.

Experiment 1 tested whether WMC helps resolve S-S interference, S-R interference, or both, within a single task to avoid the ambiguities that arise when making across-task comparisons (e.g., differences in stimuli or task approach between Flanker and Simon tasks). We limited the influence of goal-maintenance abilities and

task switching by using a task that, first, had the same goal for S-S and S-R conflict trials and, second, presented enough conflict trials (i.e., 50%) to reinforce task goals and minimize goal neglect. Subjects responded to upward- or downward-facing arrows by pressing left- or right-positioned keys. All that distinguished S-S from S-R trials was the location of the arrows on-screen. Therefore, any relations between WMC and conflict type should reflect differences in conflict-resolution processes.

Experiment 1

Method

Here, and in the Results section that follows, we report how we determined our sample size, all data exclusions, all manipulations, and all measures in the study (Simmons, Nelson, & Simonsohn, 2012).

Subjects. Two hundred and 36 undergraduates (ages 18–30 years old) from the University of North Carolina at Greensboro (UNCG) participated and received partial credit for a psychology course requirement. The goal was to test at least 200 subjects in the course of a single semester, and our stopping rule for data collection was the end of the semester.

General procedure. Subjects volunteered to complete three testing sessions in groups of one to four, with an experimenter present throughout each session to read instructions aloud and monitor subjects' progress through the tasks. Only the relevant tasks from the first two sessions are described and analyzed here; the other tasks were all completed after the present ones, and were designed for other studies by different sets of authors (reflecting a mix of attention and long-term memory tasks, one of which included thought probes to assess mind-wandering). On average, these two sessions (for subjects who completed both) were completed 13 days apart (SD = 12). In the first session, we administered only the Operation Span task (OSPAN), the S-S/S-R task, and then the Reading Span task (RSPAN). In the second session, the Symmetry Span task (SSPAN) was administered as the first task, followed by the tasks for other studies. Each session was scheduled for 1.5 hr. Subjects were allowed to leave when everyone in their session finished the final task (for all sessions, no task was begun until all subjects in the session had completed the preceding task). Experimenters read on-screen instructions for each task aloud while subjects read along silently. Dell desktop computers, with 17 in CRT monitors (85 MHz refresh rate) and running E-Prime (1.2) software, presented all task stimuli and recorded all responses.

WMC tasks. We assessed WMC with three automated "complex span" tasks (OSPAN, SSPAN, and RSPAN; Redick et al., 2012; Unsworth, Heitz, Schrock, & Engle, 2005; Unsworth, Redick, Heitz, Broadway, & Engle, 2009). In these tasks, subjects attempt to maintain or recover mental access to memory items while intermittently completing an unrelated processing task. To prevent trading off between the processing and memorial portions of the task, an individualized response deadline (M + 2.5 SDs) was used for the processing portion, calculated during 15 processing-task-only items. For the processing portion of OSPAN, subjects verified (via mouse-clicking a "yes" or "no" on-screen) solutions to compound arithmetic equations, for instance(3×2) – 1 = 4. In RSPAN, subjects judged (via "yes"/"no" mouse-click)

whether sentences made sense (e.g., "I like to run in the sky."). In SSPAN, subjects assessed (via "yes"/"no" mouse-click) whether 8×8 black-and-white matrix patterns were vertically symmetrical.

The memory items in OSPAN and RSPAN were capital letters (randomly selected without replacement on each trial from these 12: *F*, *H*, *J*, *K*, *L*, *N*, *P*, *Q*, *R*, *S*, *T*, *Y*). A letter followed 200 ms after the response to each processing item in the task and appeared for 250 ms. After 3–7 processing-letter pairs, all 12 letters appeared on-screen in a grid formation next to a check box. Subjects identified the letters presented in serial order, via mouse click in the check box. When a subject selected a letter, it appeared on the bottom of the screen in the order it was selected (arranged left to right). Subjects were instructed to click on a "blank" button on the screen for forgotten letters, to preserve item order. Pressing the blank button placed a dash in the array of letters on the bottom of the screen. OSPAN and RSPAN presented each set length (3–7) three times in random order.

In SSPAN, 200 ms after the symmetry judgment was made, one square of a 4×4 grid was shaded red for 650 ms. After 2–5 symmetry judgment-grid pairs, subjects recalled the locations of the shaded squares in serial order by mouse-clicking on the squares within an empty grid. When a square was clicked, it turned red with a number inside it to indicate its serial order. As with the OSPAN and RSPAN, there was an option to click on a "blank" button. The SSPAN presented each set length (2-5) three times in random order.

In all of the complex span tasks, subjects first completed four practice trials of just the recall portion (set sizes 2 and 3), then 15 processing-portion-only practice trials, and then three combined practice trials (set size 2) of both processing and recall. Task instructions warned subjects that they must achieve 85% accuracy on the processing portion for their data to be used in the study. Between sets, the programs provided subjects with accuracy feedback for the processing and memory portions of the task for the last set and also their cumulative accuracy for processing across all preceding sets.

S-S/S-R task, stimuli and trial types. We modeled the S-S/ S-R task after Liu et al. (2004; see also Verbruggen et al., 2005). The stimuli were black arrows on a gray background. At a viewing distance of 60 cm, the arrows each occupied approximately $2^{\circ} \times$ 2° degrees of visual angle (although we did not physically restrict viewing distance, we placed tape on the floor, 60 cm from the screen on each side of each subject's chair, and instructed them that the chair and their eyes should stay at this distance from the screen throughout the task). The target arrows pointed either upward or downward. We instructed subjects to press one key for an up arrow and another key for a down arrow, using the Q and Pkeys on a QWERTY keyboard, which were approximately 15.5 cm apart. We counterbalanced the mapping of arrows to keys between subjects, that is, for some subjects, upward-pointing arrows required a left-handed response (Q key) and downward-pointing arrows required a right-handed response (P key), and for other subjects upward-pointing arrows required a right-handed response (P) and downward arrows required left-handed response (Q).

S-R trials were located on the horizontal axis with congruency manipulated by changing the location of the up-down arrow stimulus with regard to the response to be made. For example, for a congruent S-R trial, the stimulus that called for a left-handed

response was displayed to the left of the screen's center; for an incongruent S-R trial a stimulus that called for a left-handed response was displayed to the right of the screen's center. S-S trials were located on the vertical axis, with congruency manipulated between the stimulus' location on the screen (i.e., up vs. down location) and the identity of the arrow (i.e., up arrow vs. down arrow).

Response-mapping practice trials presented arrows at the center of the CRT screen. For S-S/S-R task trials, the arrows appeared in eight different locations around the center of the screen. The arrows appeared approximately 2° (at a 60 cm viewing distance) from the center of the screen in one of eight locations: left, right, above, below, left-and-below, left-and-above, right-and-below, or right-and-above (see Figure 1). We randomized trial order in every block for every subject. Stimuli were congruent half of the time at each stimulus location (e.g., an upward-pointing arrow presented above the center of the screen; an arrow requiring a right-key response presented on the right side of the screen). When stimuli were presented in the corner positions (e.g., left-and-above, right-and-below), S-S and S-R conflict were factorially crossed.

S-S/S-R task, procedure. Each S-S/S-R task trial presented subjects with one arrow pointing upward or downward in one of the eight locations, and the experimenter (and on-screen instructions) asked subjects to quickly and accurately press a key to indicate whether each arrow pointed upward or downward. Subjects first completed 10 trials of mapping practice with immediate feedback, by responding to arrows presented in the center of the screen. Following incorrect responses, the screen flashed red for 100 ms. Next, subjects completed 100 mapping-practice trials (again, with centered arrows) with accuracy and RT feedback provided only at the end of the block.

Following response-mapping practice, subjects completed 24 practice trials in which the arrows could appear in any of the eight positions around the center of the screen; subjects received triallevel error feedback (screen flashing red after errors). Next, for the actual task, subjects completed four blocks of 120 trials, with short breaks (<30 seconds) permitted between blocks. The target arrow appeared directly above, below, to the left, or to the right of fixation on 80 trials per block (20 in each of those locations). On half of these trials the arrow direction was congruent with the arrow location. On the other 40 trials per block, the arrows appeared diagonally oriented to fixation (e.g., right-and-above; leftand-below) with left, right, up, and down locations being factorially crossed. That is, in a single block subjects were presented with 20 incongruent S-S trials, 20 congruent S-S trials, 20 incongruent S-R trials, 20 incongruent S-R trials. These trials were neutral in regard to the other dimension. In addition to these 80 trials, subjects also completed 10 mixed trials (appearing in the diagonal locations) that were congruent on both S-S and S-R dimensions, 10 that were incongruent on S-S and S-R dimensions, 10 that were congruent on S-S and incongruent S-R dimensions, and 10 that were incongruent on S-S and congruent on S-R dimensions. In Experiment 1, we distinguish "pure" trials that provided congruent or incongruent information on one conflict type (while being neutral in terms of the other conflict type) from "mixed" trials that present this information (i.e., congruent or incongruent) on both conflict types.

Every trial began with a central, black fixation cross, in 90 point bold Courier New font, for 500 ms, which remained on-screen during the 100 ms arrow presentation. After the target arrow, subjects saw a blank screen for 1,250 ms. We recorded responses during the first 1,150 ms of this screen. After each of the four




Figure 1. Depiction of some conflict trial types in Experiment 1 for subjects who received the instructions to press the Q key (located on left of QWERTY keyboard) for up arrows and the P key (located on right of QWERTY keyboard) for down arrows. Combination trials in which one conflict type was incongruent and the other congruent are not pictured here (e.g., stimulus–stimulus [S-S] congruent/stimulus–response [S-R] incongruent).

blocks, subjects received RT and error feedback for that block. Finally, subjects completed another 100 trials of mapping (identical to the 100 mapping trials completed before the S-S/S-R task trials).

Inferential analyses. We used the lme4 package (Bates, Maechler, & Bolker, 2013) in the R system for statistical computing (R Development Core Team, 2013) to compute inferential statistics.

For RTs (from accurate trials only), we used linear mixed models (LMM). We interpreted parameters—determined by restricted maximum likelihood estimation—with t values greater than 2 as significant; with a large number of observations the t distribution becomes indistinguishable from the standard normal distribution, where absolute values over 2 reflect an α < .05. We used generalized linear mixed models (GLMM) for accuracy analyses, in order to account for the binomial distribution of trial-level accuracy (Dixon, 2008). In the raw data, correct trials were scored a 0 and incorrect trials were a 1. The betas for the GLMMS are log odds ratios with higher log odds ratios indicating that an error is more likely to be committed. In all models, we entered subjects as random effects (random intercept only) to account for the nonindependence of the data, and WMC (centered on the grand mean of this experiment) was treated as a continuous variable.

Results

We dropped all data from 15 subjects, eight who did not achieve 85% accuracy on the processing portion of at least two complex span tasks (e.g., Conway et al., 2005; Redick et al., 2012; two of these subjects never returned for the second session), and seven subjects—identified using box plots—who were further than three times the interquartile range from the mean accuracy for either the response-mapping or the congruent trials in the S-S/S-R task. Data remained from 221 subjects.

WMC screening results. The sum of items correctly recalled in serial position was the score for each complex span task (Conway et al., 2005); the theoretical maximum score was 75 for OSPAN and RSPAN and 42 for SSPAN. If a subject did not achieve 85% accuracy on the processing portion of a span task, the score from that task was not used in analyses (all data from subjects with fewer than two valid span scores were dropped from analyses). We converted span task scores (these raw Ms and SDs are reported with the correlations below) to Z scores (using the Ms and SDs from our laboratory database of more than 3,000 UNCG students; for norms generated from this sample; see Redick et al., 2012) and averaged them into a WMC composite. Using a composite WMC measure is consistent with the evidence and theoretical perspective that WMC-related differences in cognitive performance are driven largely by domain-general processes (Kane et al., 2004). Moreover, it is preferable to draw conclusions at the level of hypothetical constructs rather than at the level of individual complex span tasks, each of which reflects not only WMC but also task-specific sources of measurement error. The raw span scores correlated with rs of .68, RSPAN (M = 50, SD = 15) × OSPAN $(M = 53, SD = 14), N = 199; .51, OSPAN \times SSPAN (M = 26,$ SD = 7), N = 178; and .43, SSPAN × RSPAN, N = 184. Ns varied due to individually dropped tasks. The WMC composite was unimodal and symmetrically distributed (M = 0.08; SD = 0.81; skew = -0.72; kurtosis = 0.01).

Response-mapping trials, response times. On the pretask mapping trials (M=448 ms, SE=4 ms), higher WMC subjects responded faster than did lower WMC subjects (b=-10 ms, SE=5 ms, t=-2.2). We further divided the pretask mapping trials to examine WMC's relation to RTs for the first versus second half of mapping. Higher WMC subjects responded significantly faster than did lower WMC subjects on the first 50 mapping trials (b=-9 ms, SE=5 ms, t=-2.0) and the second 50 mapping trials (b=-11 ms, SE=5 ms, t=-2.3). When we examined only the last 25 trials of mapping, higher WMC subjects were no longer significantly faster than lower WMC subjects (b=-9 ms, SE=5 ms, t=-1.8), but the modest WMC effect on RTs was of similar magnitude no matter how we analyzed it. In the posttask mapping trials (M=464 ms, SE=4 ms), WMC did not predict RTs (b=-5 ms, SE=5 ms, t=-1.0).

Response-mapping trials, errors. We entered subjects as a random effect and WMC as fixed effect in a GLMM predicting errors. Higher WMC subjects were less likely to commit errors than were lower WMC subjects, overall (b = -0.26, SE = 0.06, Z = -4.2), on the first 50 trials (b = -0.31, SE = 0.07, Z = -4.2), and over the last 50 trials (b = -0.26, SE = 0.06, Z = -4.2). As in mapping RTs, when we examined only the last 25 trials, we did not find significant WMC-related differences (b = -0.09, SE = 0.08, Z = -1.2).

Although WMC-related differences in mapping RTs and errors seemed to be resolving over the last 25 trials of practice, one might be concerned that overall differences in responding to arrow stimuli without conflict might affect any WMC-related differences in conflict resolution with these stimuli. Previous work has suggested that WMC is related to the ability to form S-R mappings (Wilhelm & Oberauer, 2006), and so we wanted to examine WMC-related differences in conflict resolution while limiting the potential confound of WMC-related abilities to map stimuli with responses. We thus adopted a conservative strategy that used subjects' centered mean RTs or error rates from the last 25 trials of pretask mapping as a covariate in all of the following analyses (we also report all theoretically important effects that changed without the covariate, to eliminate concerns about researcher degrees of freedom; Simmons, Nelson, & Simonsohn, 2011). No interaction terms with this covariate were included our models. Unless otherwise noted, we entered subjects as a random effect and WMC and trial congruency as fixed effects. We coded trial congruency as a -.5/+.5 contrast, so this parameter represents the experimental effect.

S-S trials, response times. Table 1 presents descriptive statistics for Experiment 1. We found significant S-S interference, such that responses to incongruent trials (e.g., downward-pointing arrows presented above central fixation) were slower than responses to congruent trials (e.g., downward-pointing arrows presented below fixation; b = 38 ms, SE = 1 ms, t = 32.8). WMC did not predict RTs, overall (b = -3 ms, SE = 4 ms, t = -0.7). However, higher WMC subjects experienced less S-S interference than did lower WMC subjects (b = -7 ms, SE = 1 ms, t = -5.1); that is, higher WMC subjects showed a smaller RT difference between incongruent and congruent trials. To decompose this interaction between WMC and trial type, we analyzed congruent and incongruent trials separately: Higher WMC subjects did not significantly differ from lower WMC subjects on congruent-trial RTs (b = 1 ms, SE = 4 ms, t = 0.3) or on incongruent-trial RTs

Table 1
Experiment 1 Descriptive Statistics

Trial category/DV	Trial type	M	SE	Min	Max	Skew	Kurtosis
Pure/RT	S-R congruent	457	4	310	629	0.48	-0.16
	S-R incongruent	502	4	351	708	0.46	-0.16
	S-S congruent	471	4	322	633	0.41	-0.32
	S-S incongruent	509	4	376	742	0.63	0.24
Pure/ER	S-R congruent	0.04	0.00	0.00	0.16	1.64	3.59
	S-R incongruent	0.13	0.01	0.00	0.48	1.16	1.94
	S-S congruent	0.04	0.00	0.00	0.20	1.50	2.60
	S-S incongruent	0.10	0.00	0.00	0.49	1.53	4.68
Combination/RT	S-R con/ S-S con	453	4	283	646	0.36	-0.26
	S-R incon/S-S con	480	4	342	666	0.58	0.08
	S-R con/S-S incon	490	5	324	749	0.66	0.51
	S-R incon/S-S incon	516	4	373	791	0.68	0.75
Combination/ER	S-R con/S-S con	0.03	0.00	0.00	0.20	1.78	3.56
	S-R incon /S-S con	0.06	0.00	0.00	0.25	1.31	1.41
	S-R con/S-S incon	0.09	0.00	0.00	0.38	1.31	2.04
	S-R incon/S-S incon	0.14	0.01	0.00	0.50	0.96	1.40

Note. DV = dependent variable; M = mean of subject means; Min = minimum; Max = maximum; ER = error rate; RT = response time; S-S = stimulus-stimulus; S-R = stimulus-response; con = congruent; incon = incongruent.

(b = -6 ms, SE = 4 ms, t = -1.7), but it appears that the significant reduction in S-S interference for higher WMC subjects was due primarily to better performance on incongruent trials. (Parallel analyses without the mapping-RT covariate similarly indicated significant S-S interference, b = 38 ms, SE = 1 ms, t = 32.8, and a significant WMC \times Trial-Type interaction, b = -7 ms, SE = 1 ms, t = -5.1, but additionally showed a main effect of WMC on RTs, b = -11 ms, SE = 5 ms, t = -2.2.)

Errors. Error rates also demonstrated significant S-S interference, with subjects making more errors on incongruent than on congruent trials (b = 0.87, SE = 0.05, Z = 19.2). WMC did not predict errors overall (b = 0.06, SE = 0.06, Z = 1.1), nor did it interact with trial congruency (b = -0.08, SE = 0.06, Z = -1.4). (Without the mapping-accuracy covariate, the only parameter to change was for the WMC main effect, which remained nonsignificant, b = 0.00, SE = 0.07, Z = 0.3.)

S-R trials, response times. Subjects exhibited significant S-R interference, such that responses to incongruent stimuli (e.g., an arrow requiring a right-key response presented to the left of fixation) were slower than to congruent stimuli (e.g., an arrow requiring a right-key response presented to the right of fixation; b = 45 ms, SE = 1 ms, t = 39.8). WMC did not predict overall RT (b = -3 ms, SE = 3 ms, t = -0.9), nor did WMC interact with S-R interference (b = -1 ms, SE = 1 ms, t = -0.9); in contrast to S-S interference, then, S-R interference was insensitive to variation in WMC. (Analyses without the mapping-RT covariate showed no change to the parameters representing S-R interference, b = 45 ms, SE = 1 ms, t = 39.8, or the WMC × Trial-Type interaction, b = -1 ms, SE = 1 ms, t = -0.9, but the main effect of WMC on RTs was significant, b = -12 ms, SE = 5 ms, t = -2.3.)

Errors. Subjects made more errors on incongruent trials then on congruent trials, indicating significant S-R interference (b = 1.39, SE = 0.05, Z = 29.6). Overall, WMC did not predict errors (b = -.04, SE = 0.05, Z = -0.8), but WMC did interact with S-R congruency (b = 0.13, SE = 0.06, Z = 2.3). Here, higher WMC subjects were nonsignificantly *more* likely to commit an error on

incongruent trials than were lower WMC subjects (b = 0.02, SE = 0.05, Z = 0.4), and nonsignificantly less likely to commit an error on congruent trials (b = -0.11, SE = 0.07, Z = -1.6), but the WMC effect seemed to reflect primarily greater *facilitation* on congruent trials for higher WMC subjects. (Without the mapping covariate, the only parameter that changed was for the main effect of WMC, which remained nonsignificant, b = -0.10, SE = 0.06, Z = -1.7.)

Comparison of S-S and S-R trials. For these analyses, conflict type was dummy-coded. S-R trials (arrows presented directly to the right or left of fixation) were set as the reference level and S-S trials (arrows presented directly above or below fixation) were the comparison level.

Response times. S-S trials yielded slower responses than did S-R trials (b=11 ms, SE=1 ms, t=13.1) and subjects exhibited less S-S than S-R interference when contrasting incongruent to congruent trials (b=-7 ms, SE=2 ms, t=-4.2). As evident in the significant interaction depicted in Figure 2a, WMC influenced the S-S interference difference score more than the S-R difference score (WMC \times S-S \times S-R interaction, b=-6 ms, SE=2 ms, t=-3.0). That is, consistent with results reported above, higher WMC showed a greater advantage over lower WMC subjects in resolving S-S interference than in S-R interference. (None of these parameters changed in analyses without the mapping-RT covariate.)

Errors. Error rates were statistically equivalent across S-S and S-R trials (b = -0.04, SE = 0.03, Z = -1.4), but subjects again showed less S-S than S-R interference when contrasting congruent to incongruent trials (b = -0.53, SE = 0.07, Z = -8.1). As depicted in Figure 2b, WMC negatively predicted interference in S-S trials and positively predicted interference in S-R trials, yield-

 $^{^{1}}$ We note that the parameter estimate and t value for the three-way interaction of WMC \times S-S \times S-R did not change between the dummy-coded model reported here and an effect-coded model, because both estimate the change in slope between WMC and interference when contrasting S-R to S-S trial types.

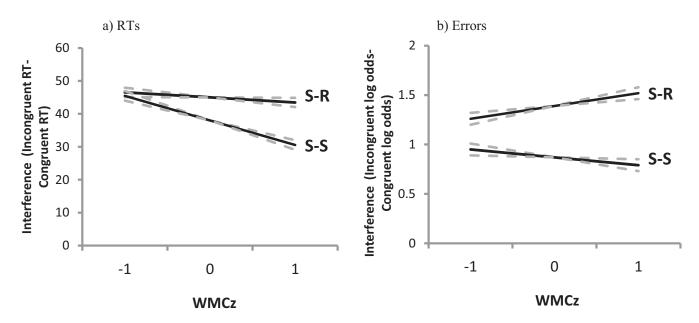


Figure 2. Experiment 1 model parameters of stimulus—response (S-R) and stimulus—stimulus (S-S) interference (incongruent RTs/errors—congruent RTs/errors) from pure trials as a function of composite working memory capacity Z-score (WMCz) in response times (RTs; Panel A) and errors (Panel B). The dotted lines represent the standard error of the estimate.

ing a significant interaction among WMC, S-S, and S-R conflict types (b = -0.21, SE = 0.08, Z = -2.6). (None of these parameters changed in analyses without the mapping covariate.)

S-S/S-R combination trials. To analyze the trials that were composed of a factorial combination of congruency and S-S and S-R conflict types, we entered S-S and S-R conflict separately as fixed effects (entered as -.5/+.5 contrasts). Data from only the combination trials were included in these analyses.

Response times. Subjects showed significant S-S interference (b = 27 ms, SE = 1 ms, t = 23.1) and S-R interference (b = 36ms, SE = 1 ms, t = 31.6) and, consistent with prior research (e.g., Kornblum, 1994), these effects did not interact on trials that contained both conflict types (b = -1 ms, SE = 2 ms, t = -0.3). There was no main effect of WMC on RT, overall (b = -2 ms, SE = 4 ms, t = -0.6). Consistent with results from the pure trials analyzed above and, as shown in Figure 3a, higher WMC subjects experienced less S-S interference than did lower WMC subjects (b = -4 ms, SE = 1 ms, t = -2.7), but this pattern did not hold for S-R interference (b = -2 ms, SE = 1 ms, t = -1.1). However, the three-way interaction among WMC, S-S conflict, and S-R conflict was not significant (b = -3 ms, SE = 3 ms, t = -1.0). (In an analysis without the mapping-RT covariate, the only parameter that changed was the overall main effect of WMC on RT, which was now significant, b = -11 ms, SE = 5 ms, t = -2.1.)

Errors. Subjects' error rates showed both significant S-S (b = 0.67, SE = 0.5, Z = 13.5), and S-R interference (b = 1.14, SE = 0.05, Z = 23.0) but here, in contrast to the RT analyses, trials that presented both S-S and S-R conflict yielded an underadditive interaction approaching our significance criterion (b = -0.18, SE = 0.10, Z = -1.8). Again, there was no main effect of WMC on errors in these combination trials (b = 0.02, SE = 0.06, Z = 0.4). As in the pure conflict trials, WMC did not predict S-S

interference (b = 0.07, SE = 0.6, Z = 1.2), but, as depicted in Figure 3b, higher WMC subjects exhibited more S-R interference than lower WMC subjects (b = 0.19, SE = 0.6, Z = 3.1). The three-way interaction among WMC, S-S conflict, and S-R conflict was not significant, however (b = -0.17, SE = 0.13, Z = -1.3). (Without the mapping-errors covariate in the analyses, only the main effect of WMC changed, becoming nonsignificantly negative, b = -0.03, SE = 0.06, Z = -0.5.)

Delta plots. Next, we examined whether WMC-related differences in resolving interference were more pronounced in particular parts of the RT distribution. That is, we tested whether higher WMC subjects showed an advantage over lower WMC subjects because they experienced less interference on the fastest trials, on the slowest trials, or across the whole RT distribution. Previous work has suggested that different patterns of interference across the RT distribution reflect different conflict-resolution mechanisms. A pattern of decreasing interference with increasing RTs has been interpreted as reflecting a suppression mechanism with a fast automatic congruency effect being countered by a slow-toarise inhibition (Ridderinkhof et al., 2004). In contrast, a pattern of increasing interference with increasing RTs may reflect selective attention processes, with irrelevant stimulus dimensions either affecting the rate of information accumulation or changing decision criteria on trials in which attention is not focused on relevant stimulus dimensions from the trial onset (Pratte et al., 2010).

Here, then, we tested whether WMC would differentially predict either pattern and thus provide evidence for the mechanism(s) through which WMC affects performance. We binned all subjects' correct-trial RTs (from pure trials only), separately for congruent and incongruent trials, into five bins each. The bins were ordered so that each subject's fastest 20% of trials represented the first bin, second fastest 20% of trials the second bin, and so forth, until we

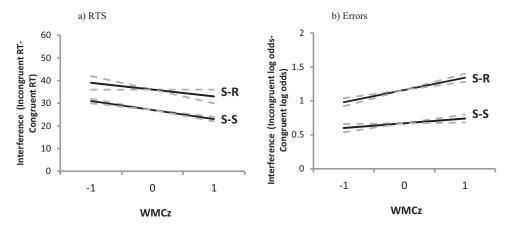


Figure 3. Experiment 1 (E1) model parameters of stimulus–response (S-R) and stimulus–stimulus (S-S) interference from combination S-S/S-R trials as a function of composite working memory capacity Z-score (WMCz) in response times (RTs; Panel A) and errors (Panel B). The dotted lines represent the standard error of the estimate.

had five bins of approximately equal size for each subject for both conflict types for congruent and incongruent trials. We then subtracted each congruent-trial bin from its corresponding incongruent-trial bin, which left with five difference scores per subject for each conflict type.

S-S trials. For illustrative purposes, we plot these bins collapsed across the highest and lowest third of WMC scores. As shown in Figure 4, the differences between higher and lower WMC subjects were not localized to any specific portions of the RT distribution. This observation was confirmed by a LMM with subjects as a random effect and WMC (as a continuous variable) and bin (1–5) as fixed effects. Only bin (b = -2 ms, SE = 1 ms, t = -2.8) was a significant predictor of the S-S conflict difference score, with interference decreasing across bins. Typically, in tasks that present only S-S conflict in isolation, more interference is observed on the slowest trials (Pratte et al., 2010). However, when in tasks presenting both S-S and S-R conflict trials mixed within blocks, we know less about the expected delta-plot pattern. Here,

we did not observe the main effect of WMC, possibly because of reduced power attending the loss of information in analyses of aggregated data (here, aggregating into 5 RT bins per participant going from 360 data points per participant to five). In any case, of most importance here is the null interaction between WMC and bin (b = -1 ms, SE = 1 ms, t = -1.6), suggesting that the significant effect of WMC we observed in our initial nonaggregated analysis above was relatively constant throughout the RT distribution.

S-R trials. Although our prior analyses showed that WMC did not predict resolution of S-R interference in RTs, for completeness we examined their delta plots, as well. On blocked S-R trials, where the irrelevant stimulus feature is stimulus location and the stimuli are presented horizontally, interference effects typically decrease with RTs (Pratte et al., 2010; Proctor, Miles, & Baroni, 2011). But again, we know less about what to expect when S-S and S-R trials are mixed. Figure 5 shows a good deal of overlap between the distributions, as well as some separation among WMC

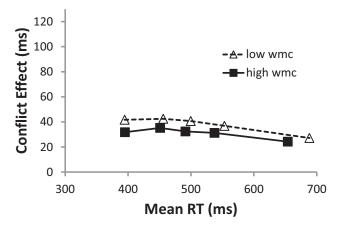


Figure 4. Delta plots of stimulus–stimulus interference as a function of upper (high) and lower (low) tercile of composite working memory capacity Z-score (WMC) in Experiment 1. RT = response time.

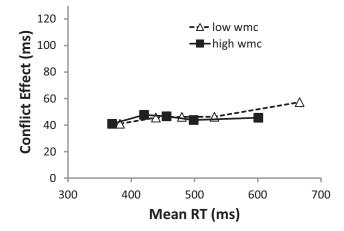


Figure 5. Delta plots of stimulus—response interference as a function of upper (high) and lower (low) tercile of composite working memory capacity Z-score (WMC) Experiment 1. RT = response time.

scores at the slowest RTs. The only statistically significant predictor in the LMM, however, was bin (b = 2 ms, SE = 1 ms, t = 2.9), with the difference scores increasing with RTs. As in the S-S trial analyses above (and consistent with the null WMC effect in S-R interference), WMC did not interact with bin (b = -1 ms, SE = 1 ms, t = -1.5).

Discussion

Here, in a task that presented 50% conflict trials as a means to control for WMC-related differences in goal maintenance (e.g., Kane & Engle, 2003), higher WMC subjects showed less S-S interference in RTs than did lower WMC subjects, but they showed equivalent S-R interference in RTs. Indeed, not only did higher WMC subjects not experience less S-R RT interference than did lower WMC subjects, they actually experienced *greater* S-R interference in errors than did lower WMC subjects. This pattern of results was evident in both pure and combination trials. Clearly, Experiment 1 yielded a dissociation in the relation of WMC variation to performance on trials that present conflict between stimulus elements and trials that present conflict between stimulus and response elements.

Delta plots did not reveal any localized WMC-related differences in the experience of either S-S or S-R interference across the RT distribution. Differential slowing in the tail end of the RT distribution, with lower WMC subjects experiencing greater slowing, has previously been interpreted as evidence for WMC-related differences in (lapses of) goal maintenance (Unsworth, Redick, Spillers, & Brewer, 2012). Because we saw no such localized differences here, we interpreted the dissociation of WMC with S-S versus S-R interference as consistent with the notion that higher WMC facilitates resolving conflict between relevant and irrelevant stimulus features, but is less effective (or even detrimental, with respect to errors) in resolving conflict between irrelevant stimulus dimensions and response dimensions. This dissociation indicates a conflict-specific WMC-related individual difference in identifying or selecting among competing visual stimuli.

We note, however, that our delta-plot findings, with a task that presented both S-S and S-R conflict, were inconsistent with many others from the literature with tasks presenting only S-S or S-R conflict. These discrepancies call into the question the generalizability of the effects and the processes implicated in single-conflict and dual-conflict contexts. If the characteristic delta plot pattern of ascending interference with S-S conflict and descending interference with S-R conflict only occur within single-conflict tasks, task approach at a global level may play an instrumental role. That is, the conflict types do not change between single and dual-conflict tasks, but the way the task is approached by the subject does. Therefore, S-S conflict, by itself, may not produce an ascending pattern of interference, but S-S conflict in a task that only presents S-S conflict may produce the ascending pattern because the singletask context encourages the subject to use a certain strategic approach. Task approach plus conflict type may produce the distinctive ascending and descending patterns previously seen.

We sought to replicate our novel WMC-related finding in Experiment 2A, which eliminated arrows in the diagonal positions so that we could determine whether the WMC-conflict dissociation would be found when arrows could appear only in four locations (e.g., above, below, left, and right). That is, we simplified the task

environment as a way to rule out that WMC was somehow related only to performance on S-S trials because of the sheer number of S-R pairings in the original version (16 S-R pairs in Experiment 1 vs. 8 S-R pairs in Experiments 2A and 2B). In Experiment 2B, we additionally increased the proportion of congruent trials from 50% to 80% for both S-S and S-R trials, to bring goal maintenance processes into play; here we tested whether WMC would, thus, moderate performance across both conflict types. In a goalsupportive context (like that in Experiment 1 and Experiment 2A) where the task goal is reinforced by frequently occurring incongruent trials (forcing subjects to try to attend only to the relevant stimulus feature), WMC-related differences in goal maintenance are minimized. However, in a context where a majority of the trials are congruent, allowing subjects to respond correctly by either attending to the relevant or irrelevant stimulus features, lower WMC subjects seem to lose access to the task goal periodically. They therefore show greater interference than do higher WMC subjects when they encounter the infrequent incongruent trials (Kane & Engle, 2003). In addition, previous work using the Experiment 1 task has shown that increasing the proportion of congruent trials affects performance across conflict types (Funes et al., 2010b). In Experiment 2B, we tested whether WMC interacts with this generalized (i.e., not conflict-type specific) control.

In Experiments 2A and 2B, in addition to testing whether WMC was differently related to S-S and S-R conflict resolution, we examined a potential mediator of this differential relation: the effect of prior trial congruency on the performance of the current trial. Congruency sequence effects are often used as markers of in-the-moment cognitive control (Botvinick, Braver, Barch, Carter, & Cohen, 2001; for a review, see Egner, 2007). Using the same task as the present one, Funes et al. (2010a, 2010b) found a large reduction in interference following an incongruent trial only when the previous trial type was the same as the current trial type. For example, interference decreased for incongruent S-S trials that followed incongruent S-S trials and on incongruent S-R trials that followed incongruent S-R trials, but not on incongruent S-S trials following incongruent S-R trials (and vice versa). Prior findings indicate that WMC is unrelated to congruency sequence effects in Stroop (Meier & Kane, 2013; Unsworth et al., 2011) and flanker tasks (Keye et al., 2009; Unsworth et al., 2011), but lower WMC subjects may show larger congruency sequence effects than do higher WMC subjects in Simon tasks that present only S-R conflict (Keye et al., 2009; Weldon et al., 2013). Our aims for congruency-sequence analyses in Experiments 2A and 2B were to place our findings in the context of the prior work examining WMC and to test whether congruency sequence effects were responsible (at least in part) for any WMC-related differences in the resolution of S-S and S-R conflict.

Experiments 2A and 2B

Method

Subjects. We randomly assigned subjects to either Experiment 2A or 2B. One hundred and 44 UNCG undergraduates participated in Experiment 2A and 151 participated in Experiment 2B (toward partial fulfillment of a psychology course requirement, as in Experiment 1). All were 18–35 years old and none had participated in Experiment 1.

General procedure. Subjects volunteered to complete two testing sessions, in groups of 1-4, over the course of one semester. For subjects that completed both sessions, an average of 15 days (SD=15) passed between sessions for both Experiments 2A and 2B. We administered the OSPAN task at the beginning of the first session, followed by the S-S/S-R task and the SSPAN task. In the second session, we administered the RSPAN after subjects had completed two tasks for another study, not reported here (again involving a mix of memory and attention tasks, conducted by different sets of investigators). We used the same computer hardware, software, and general procedures as in Experiment 1.

We intended to terminate data collection after one semester (with at least 100 subjects in each experiment), but our *Ns* after one semester were unambiguously insufficient for individual-differences analyses. In the first semester, we tested 57 subjects for Experiment 2A, and 47 subjects for Experiment 2B. We had to drop the data from five subjects in Experiment 2A and 25 subjects from 2B because of programming errors (details provided below), which left 52 usable subjects in Experiment 2A and 22 usable subjects in Experiment 2B. We therefore conducted data collection for a second full semester.

S-S/S-R task, materials and design. For both Experiments 2A and 2B, we modified the task from Experiment 1 by not presenting arrows in the corner positions. That is, arrows only appeared directly above or below, or directly to the left or right, of fixation. We manipulated the proportion of congruent trials between Experiments 2A and 2B, with 50% congruent trials in Experiment 2A (as in Experiment 1) and 80% congruent trials in Experiment 2B. Like Experiment 1, all subjects completed three blocks of trials. In Experiment 2A, subjects completed 30 S-S congruent, S-S incongruent, S-R congruent, S-R incongruent trials per block. In Experiment 2B, subjects completed 12 incongruent S-S and S-R trials and 48 congruent S-S and S-R trials per block.

S-S/S-R task, procedure. The procedure was identical to that in Experiment 1.

Experiment 2A Results

We dropped all data from 24 subjects: 8 who did not meet the processing-accuracy criterion for the WMC composite (i.e., ≥ 2 complex span tasks with 85% accuracy); 11 who were further than three times the interquartile range from the mean accuracy rate for either mapping-practice or congruent trials; and 5 who, because of a programming error, received erroneous accuracy feedback during the mapping practice. We analyzed data from the remaining 120 subjects.

WMC screening. We assessed WMC the same way as in Experiment 1. Complex span scores correlated with rs of .58, RSPAN (M = 46, SD = 16) × OSPAN (M = 51, SD = 15), N = 100; .40, OSPAN × SSPAN (M = 26, SD = 8), N = 104; and .50, SSPAN × RSPAN, N = 98. The WMC composite mean was -0.07 (SD = 0.84), which did not differ from that in Experiment 1, M = 0.08, SD = 0.81; t(339) = 1.6, p = .12. Also as in Experiment 1, the composite was unimodal and symmetrically distributed (skew = -0.44; kurtosis = -0.40).

Response-mapping trials, response times. Table 2 contains descriptive statistics for Experiment 2A. We entered subjects as a random effect and WMC as a fixed effect predicting RT. In the mapping trials that preceded the S-S/S-R task, WMC did not

Table 2

Experiment 2A Descriptive Statistics

DV and trial type	M	SE	Min	Max	Skew	Kurtosis
Response time						
S-R congruent	477	5	351	662	0.44	0.28
S-R incongruent	520	6	384	733	0.51	0.36
S-S congruent	493	6	343	683	0.27	-0.14
S-S incongruent	528	6	404	710	0.36	-0.23
Error rate						
S-R congruent	0.04	0.00	0.00	0.14	1.18	0.78
S-R incongruent	0.13	0.01	0.01	0.38	0.74	-0.10
S-S congruent	0.05	0.00	0.00	0.18	1.14	0.79
S-S incongruent	0.10	0.01	0.01	0.29	0.94	0.79

Note. DV = dependent variable; M = mean of subject means; Min = minimum; Max = maximum; S-S = stimulus-stimulus; S-R = stimulus-response.

predict RT, overall (b = 2 ms, SE = 6 ms, t = 0.3), nor did it predict RT on the first half of trials (b = 1 ms, SE = 6 ms, t = 0.1), the second half (b = 3 ms, SE = 7 ms, t = 0.5), or the last 25 mapping trials (b = 1 ms, SE = 7 ms, t = 0.1). In the mapping trials following the S-S/S-R task, WMC again did not predict RTs (b = -10 ms, SE = 6 ms, t = -1.6).

Response-mapping trials, errors. Higher WMC subjects were less likely than lower WMC subjects to make errors during the mapping trials that preceded the S-S/S-R task (b = -0.17, SE = 0.09, Z = -2.0). Higher WMC subjects made significantly fewer errors on the first half of trials (b = -0.21, SE = 0.10, Z = -2.2), but not in the second half (b = -0.11, SE = 0.10, Z = -1.1), or in the last 25 trials of this block (b = -0.09, SE = 0.12, Z = -0.7). After the S-S/S-R task, WMC did not predict errors on mapping trials (b = 0.00, SE = 0.00, Z = -0.5).

To be consistent with the Experiment 1 analyses (and to facilitate cross-experiment comparisons), we entered the centered mean RT or error rate for the last 25 mapping trials as a covariate in the following analyses (again, we additionally report all key results without the covariate).

S-S trials, response times. Subjects demonstrated significant S-S interference, with slower responses to incongruent than to congruent trials (b = 35 ms, SE = 1 ms, t = 26.5). WMC predicted RTs, overall, with higher WMC subjects responding faster than did lower WMC subjects (b = -12 ms, SE = 5 ms, t = -2.5). Most important, however, and replicating Experiment 1, higher WMC subjects experienced less S-S interference than did lower WMC subjects (b = -4 ms, SE = 2 ms, t = -2.4). We decomposed this interaction by examining congruent and incongruent trials separately. Here, in contrast to Experiment 1, higher WMC subjects were significantly faster than were lower WMC subjects on both congruent (b = -10 ms, SE = 5 ms, t = -2.0) and incongruent trials (b = -14 ms, SE = 5 ms, t = -2.9), but with a larger effect on incongruent trials. In a model without the mapping-RT covariate, only the WMC main effect parameter changed (b = -10 ms, SE = 7 ms, t = -1.5).

S-S trials, errors. Subjects committed significantly more errors on incongruent than on congruent trials (b = 0.76, SE = 0.05, Z = 15.6). Overall, higher WMC subjects were less likely to make an error (b = -0.14, SE = 0.07, Z = -2.1), but WMC did not predict the magnitude of S-S interference (b = 0.05, SE = 0.06,

Z = 1.0). Without the mapping covariate, only the parameter value for WMC changed, remaining significant (b = -0.17, SE = 0.07, Z = -2.3).

S-R trials, response times. Subjects showed S-R interference, responding significantly more slowly on incongruent trials than on congruent trials (b=43 ms, SE=1 ms, t=33.1). Overall, higher WMC subjects were faster than lower WMC subjects on S-R trials (b=-11 ms, SE=4 ms, t=-2.6). Again replicating Experiment 1, WMC did not predict the RT difference between incongruent and congruent trials (b=-1 ms, SE=2 ms, t=-0.7). (Without the covariate, only the WMC main effect parameter changed, and was no longer statistically significant, b=-9 ms, SE=6 ms, t=-1.5.)

S-R trials, errors. Significant S-R interference was also evident in errors (b=1.39, SE=0.05, Z=27.3). WMC did not predict errors overall (b=-0.08, SE=0.07, Z=-1.2). As in Experiment 1, however, higher WMC subjects experienced significantly more S-R interference in errors than did lower WMC subjects (b=0.19, SE=0.06, Z=3.3). Again, as in Experiment 1, the increase in error interference by higher WMC subjects was the product of a negative slope on congruent trials (b=-0.19, SE=0.09, Z=2.0) and a nonsignificant positive slope on incongruent trials (b=0.01, SE=0.08, Z=0.1). (Without the covariate, only the overall WMC parameter changed, remaining nonsignificant, b=-0.10 ms, SE=0.07, Z=-1.4.)

Comparison of S-S and S-R trials. For these analyses, trial type was dummy-coded. S-R trials were set to the reference level and S-S trials the comparison level.

Response times. S-S trials were slower than S-R trials (b=12 ms, SE=1 ms, t=13.5), and subjects experienced less interference on S-S trials than on S-R trials (b=-8 ms, SE=2 ms, t=-4.2; see Figure 6a). Despite the significance of the WMC effect in S-S interference but not in S-R interference (see above) that replicated Experiment 1, here, the WMC slope for S-S interference was not significantly steeper than that for S-R interference (b=-3 ms, SE=2 ms, t=-1.2). (None of these parameters changed in a model without the mapping-RT covariate.)

Errors. There were no overall differences in the amount of errors made on S-S and S-R trials (b = -0.06, SE = 0.04, Z = -1.7), but subjects exhibited less interference on S-S trials than on S-R trials (b = -0.63, SE = 0.07, Z = -8.9; see Figure 6b). Also inconsistent with Experiment 1, there was no significant difference in the relation between WMC and interference on S-S and S-R trials (b = -0.15, SE = 0.08, Z = -1.8), despite the significance of the WMC effect in S-R (favoring lower WMC subjects) but not in S-S interference (see above) that replicated the pattern from Experiment 1. (None of these parameters changed in a model without the mapping covariate.)

Delta plots, S-S trials. The delta plot for S-S trials in Experiment 2A (see Figure 7) looked strikingly like the one from Experiment 1, again showing a slight reduction in the amount of interference for longer RTs and a consistent WMC-related difference across the entire distribution of RTs. This visual assessment was confirmed by a LMM with subjects as a random effect and WMC and bin as fixed effects. Both bin (b = -2 ms, SE = 1 ms, t = -4.1) and WMC (b = -7 ms, SE = 3 ms, t = -2.1) were significant predictors of S-S interference, but of most importance, WMC and bin did not interact (b = 1 ms, SE = 1 ms, t = 1.3).

Delta plots, S-R trials. Also as seen in Experiment 1, S-R interference was relatively flat over RT bins and substantial WMC-related differences did not emerge over any part of the RT distribution (see Figure 8), as expected by the overall lack of WMC-related differences in S-R conflict. This visual observation was confirmed with a LMM in which neither WMC (b=0 ms, SE=4 ms, t=0.1), bin (b=0 ms, SE=1 ms, t=0.4), nor their interaction (b=-1 ms, SE=1 ms, t=-0.6), significantly predicted S-R interference.

Congruency sequence effects. First, we specified a LMM with subjects as a random effect and current trial congruency, previous trial congruency, WMC, and trial-type repetition as fixed effects (no covariates were included in this model). The trial-type repetition variable distinguished between trials in which the con-

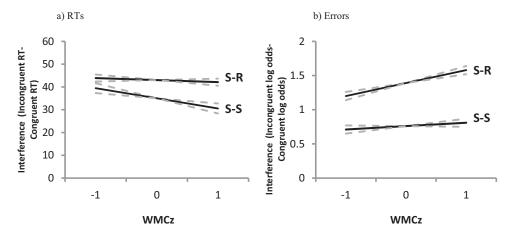


Figure 6. Experiment 2A model parameters of stimulus–response (S-R) and stimulus–stimulus (S-S) interference (incongruent RTs/errors–congruent RTs/errors) from pure trials as a function of composite working memory capacity Z-score (WMCz) in response times (RTs; Panel A) and errors (Panel B). The dotted lines represent the standard error of the estimate.

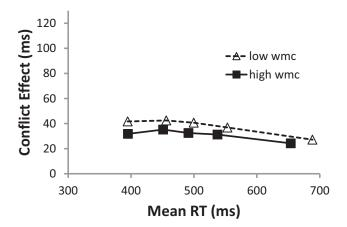


Figure 7. Delta plots of stimulus–stimulus interference as a function of upper (high) and lower (low) tercile of composite working memory capacity Z-score (WMC) in Experiment 2A. RT = response time.

flict type repeated (e.g., an S-S trial preceded by an S-S trial) or alternated (e.g., an S-S trial preceded by an S-R trial). Current trial congruency and previous trial congruency were -.5/+.5 contrast coded; trial-type repetition was dummy coded with nonrepetition trials (i.e., switch trials) as the reference level.

On trials in which the trial type did not repeat, subjects showed slightly reduced interference on incongruent trials following incongruent trials versus incongruent trials following congruent trials (b=-6 ms, SE=3 ms, t=-2.2), suggesting some generality of control processes. However, control-specific carryover effects were considerably more impressive: Subjects showed an even greater reduction in interference on trials in which the trial type repeated (b=-34 ms, SE=4 ms, t=-8.4; note that this parameter reflects the additional reduction of interference over and above the parameter that was given for the nonrepeat trials). WMC did not predict reductions in interference following incongruent trials, either on nontrial-type-repeat trials (b=-3 ms, SE=3 ms, t=-1.0) or on repeat trials (b=-2 ms, SE=5 ms, t=-0.4).

Next, to examine congruency sequence effects that might be specific to either S-S or S-R trials, and to assess their potential relations to WMC, we specified separate models for S-S and S-R repetition trials (i.e., consecutive S-S or S-R trials), with subjects as a random effect and current trial congruency, previous trial congruency, and WMC as fixed-effect predictors. In S-S trials, congruency sequence effects were found, with interference being reduced after an incongruent trial versus a congruent trial (b=-38 ms, SE=4 ms, t=-8.8), but there was no interaction between these congruency sequence effects and WMC (b=5 ms, SE=5 ms, t=1.0). S-R trials produced the same pattern, with substantial congruency sequence effects (b=-41 ms, SE=4 ms, t=-9.5), but no interaction with WMC (b=-2 ms, SE=5 ms, t=-0.3).

Experiment 2B Results

We dropped all data from 45 subjects: 12 who did not meet the processing-accuracy criterion of at least two complex span tasks with \geq 85% accuracy for the WMC composite (two of whom never returned for the second session), 8 who were further than three times the interquartile range from the mean accuracy for either

pretask mapping or congruent trials, and 25 who, because of a programming error during the first semester of data collection, only received 20% congruent S-R trials. We analyzed data from the remaining 106 subjects.

WMC screening. Complex span scores correlated with rs of .69, RSPAN (M = 44, SD = 15) × OSPAN (M = 51, SD = 16), N = 84; .41, OSPAN × SSPAN (M = 26, SD = 8), N = 91, and .49 SSPAN × RSPAN, N = 79. In Experiment 2B, the mean WMC composite was -0.11 (SD = 0.84) and was unimodal and symmetrically distributed (skew = -0.81; kurtosis = 0.15). This mean composite score was the lowest of the three experiments. However, a one-way analysis of variance (with Experiment 2B as the reference level) indicated no main effect of Experiment, F(2, 444) = 2.36, p = .10. More specifically, the difference between Experiment 2B and Experiment 1 approached conventional significance (t = -1.95), whereas the difference between Experiment 2B and Experiment 2A did not (t = -0.41).

Response-mapping trials, response times. Table 3 presents descriptive statistics for Experiment 2B. In the pretask mapping block, WMC significantly predicted RTs (b = -15 ms, SE = 6 ms, t = -2.5). Higher WMC subjects were faster than lower WMC subjects in the first half of the block (b = -15 ms, SE = 6 ms, t = -2.4), in the second half (b = -14 ms, SE = 6 ms, t = -2.3), and in the last 25 trials (b = -13 ms, SE = 7 ms, t = -1.9). There were no WMC-related differences in the posttask mapping RTs (b = -7 ms, SE = 7 ms, t = -1.0).

Response-mapping trials, errors. WMC did not predict errors in the pretask mapping trials (b = -0.12, SE = 0.08, Z = -1.5). There were no WMC-related differences in the first half (b = -0.09, SE = 0.10, Z = -0.9), second half (b = -0.15, SE = 0.10, Z = -1.5), or last 25 trials of pretask mapping (b = -0.01, SE = 0.14, Z = -0.1). In the posttask mapping, WMC also did not predict errors (b = 0.04, SE = 0.09, Z = 0.4).

As in Experiments 1 and 2A, we entered the centered mean RT or error rate for the last 25 mapping trials as a covariate in the following analyses (and we additionally report key results without the covariate included).

S-S trials, response times. Subjects showed significant S-S interference, responding more slowly on incongruent trials than on

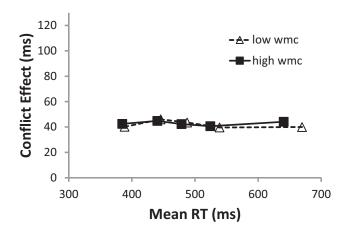


Figure 8. Delta plots of stimulus—response interference as a function of upper (high) and lower (low) tercile of composite working memory capacity Z-score (WMC) Experiment 2A. RT = response time.

Table 3
Experiment 2B Descriptive Statistics

DV and trial type	M	SE	Min	Max	Skew	Kurtosis
Response time						
S-R congruent	435	5	338	602	0.69	0.23
S-R incongruent	518	7	376	711	0.44	-0.13
S-S congruent	455	6	350	661	0.71	0.46
S-S incongruent	522	7	393	782	0.69	0.75
Error rate						
S-R congruent	0.02	0.00	0.00	0.11	1.59	2.93
S-R incongruent	0.26	0.01	0.04	0.60	0.56	0.10
S-S congruent	0.04	0.00	0.00	0.14	0.99	0.68
S-S incongruent	0.16	0.01	0.02	0.50	0.90	0.47

Note. DV = dependent variable; M = mean of subject means; Min = minimum; Max = maximum; S-S = stimulus-stimulus; S-R = stimulus-response.

congruent trials (b=66 ms, SE=2 ms, t=38.3). Although WMC did not predict RTs, overall (b=-5 ms, SE=5 ms, t=-1.0), higher WMC subjects experienced less S-S interference than did lower WMC subjects (b=-6 ms, SE=2 ms, t=-3.1), just as in Experiments 1 and 2A; in decomposing this interaction, however, higher WMC subjects were not significantly faster than lower WMC subjects on either congruent (b=-2 ms, SE=5 ms, t=-0.4) or incongruent trials (b=-8 ms, SE=5 ms, t=-1.5), but again the interaction seems most strongly driven by incongruent trial RTs. (In a model that did not include the mapping-RT covariate, only the overall WMC parameter changed, becoming significant, b=-18 ms, SE=7 ms, t=-2.5.)

S-S trials, errors. Subjects made significantly more errors on incongruent trials than congruent trials (b = 1.61, SE = 0.05, Z = 30.3). WMC did not predict errors, overall (b = 0.04, SE = 0.07, Z = 0.5), and WMC did not interact with S-S error interference (b = 0.02, SE = 0.07, Z = 0.3). (Again, without the covariate, only the WMC parameter changed, remaining nonsignificant, b = -0.03, SE = 0.08, Z = -0.4.)

S-R trials, response times. Subjects showed significant S-R interference, with slower responding to incongruent than congru-

ent trials (b=82 ms, SE=2 ms, t=48.7). Overall, WMC did not predict RTs (b=-4 ms, SE=4 ms, t=1.0). In contrast to Experiments 1 and 2A, however, higher WMC subjects experienced less S-R interference than did lower WMC subjects (b=-5 ms, SE=2 ms, t=-2.7). As for the S-S trials in this experiment, higher WMC subjects were not statistically faster than lower WMC subjects on either congruent (b=-2 ms, SE=4 ms, t=-0.5) or incongruent trials (b=-6 ms, SE=6 ms, t=-1.0). (Without the covariate, only the WMC main effect parameter changed, becoming significant, b=-16 ms, SE=6 ms, t=-2.5.)

S-R trials, errors. Subjects committed more errors on incongruent than on congruent trials (b=2.69, SE=0.06, Z=47.4), but WMC did not predict errors (b=0.06, SE=0.07, Z=0.8). In contrast to Experiments 1 and 2A, here we did not detect a relation between error interference and WMC (b=0.06, SE=0.07, Z=0.8). (Again, without the covariate, only the WMC parameter changed, remaining nonsignificant, b=-0.00, SE=0.08, Z=-0.0.)

Comparison of S-S and S-R trials. For these analyses, trial type was dummy-coded. S-R trials were the reference level and S-S trials the comparison level.

Response times. S-S trials yielded longer RTs than did S-R trials (b=12 ms, SE=1 ms, t=9.9) and, as can be seen in Figure 9a, subjects experienced more interference on S-R than on S-S trials (b=-16 ms, SE=2 ms, t=-6.7). The slope for WMC in S-S interference was not significantly steeper than in S-R interference (b=-1 ms, SE=3 ms, t=-0.4).

Errors. There were no differences in error rate between S-S and S-R trials (b=-0.06, SE=0.04, Z=-1.5) but, as can be seen in Figure 9b, subjects exhibited less interference on S-S trials than on S-R trials (b=-1.07, SE=0.08, Z=-13.9). WMC did not predict interference on either S-S or S-R trials (b=-0.04, SE=0.10, Z=-0.4).

Delta plots, S-S trials. Figure 10 plots the difference in RTs between binned incongruent and congruent trials and shows that, in a high-congruency context, the difference grew between higher and lower WMC subjects as RTs got longer. This observation was

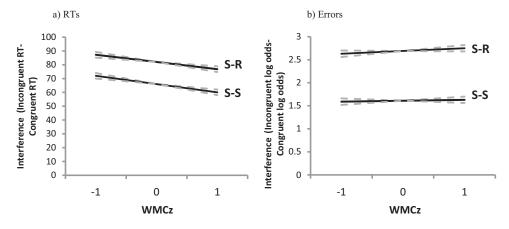


Figure 9. Experiment 2A model parameters of stimulus–response (S-R) and stimulus–stimulus (S-S) interference (incongruent RTs/errors–congruent RTs/errors) from pure trials as a function of composite working memory capacity Z-score (WMCz) in response times (RTs; Panel A) and errors (Panel B). The dotted lines represent the standard error of the estimate.

confirmed by a LMM, in which neither the main effect of WMC (b=0 ms, SE=4 ms, t=-0.1), nor bin (b=1 ms, SE=1 ms, t=1.2) was significant, but for the first time in this set of experiments, the interaction between WMC and bin was significant (b=-2 ms, SE=1 ms, t=-2.5). This interaction is consistent with that found by Unsworth et al. (2012), who interpreted it as evidence of WMC-related differences in goal maintenance.

Delta plots, S-R trials. Figure 11 shows an ascending pattern of S-R interference, with higher WMC subjects experiencing less interference than did lower WMC subjects across all RT bins. In the LMM, only bin significantly predicted S-R interference (b=7 ms, SE=1 ms, t=8.1). WMC did not (b=-6 ms, SE=5 ms, t=-1.2), nor did the WMC-by-bin interaction (b=0 ms, SE=1 ms, t=-0.2). Although the LMM performed above on the nonaggregated RTs found that higher WMC subjects experienced less interference than lower WMC subjects, here in the delta plot analysis, WMC was not a statistically significant predictor. This discrepancy is most likely due to reduced power in using aggregated data in the delta plot analysis, but it does also suggest that the WMC effect in S-R interference, which we have observed for the first time across experiments here in the 80% congruent condition, may be less robust than the WMC effect in S-S interference.

Congruency Sequence Effects

In contrast to Experiment 2A, subjects did not show a significant reduction in interference following an incongruent trial when the conflict type switched, from S-S to S-R, or vice versa (b=-1 ms, SE=4 ms, t=-0.3). But, as in Experiment 2A, subjects showed a substantial reduction in interference following an incongruent trial when the conflict type repeated (b=-34 ms, SE=6 ms, t=-5.3), again indicating relative specificity of control. WMC did not interact with congruency sequence effects on conflict-type-switch trials (b=8 ms, SE=5 ms, t=1.6) or on repetition trials (b=-4 ms, SE=8 ms, t=0.5).

We again examined S-S and S-R repetitions trials (i.e., analyses for S-S and S-R trials that were preceded by the same trial type), and their associations with WMC, separately. In S-S trials, we found a signif-

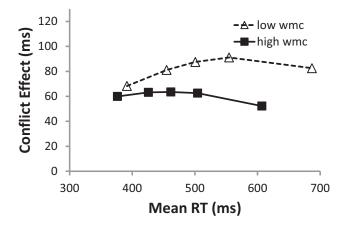


Figure 10. Delta plots of stimulus–stimulus interference as a function of upper (high) and lower (low) tercile of composite working memory capacity Z-score (WMC) in Experiment 2B. RT = response time.

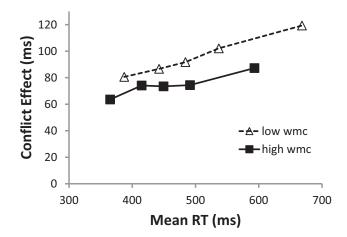


Figure 11. Delta plots of stimulus–stimulus interference as a function of upper (high) and lower (low) tercile of composite working memory capacity Z-score (WMC) in Experiment 2B. RT = response time.

icant congruency-sequence effect (b = -16 ms, SE = 4 ms, t = -3.7) and a null interaction with WMC (b = 1 ms, SE = 5 ms, t = 0.1). In S-R trials, we found the same pattern, with a significant congruency-sequence effect (b = -33 ms, SE = 7 ms, t = -4.7), but no WMC interaction (b = 9 ms, SE = 8 ms, t = 1.1).

Discussion. Experiment 2A replicated the critical finding from Experiment 1: Higher WMC subjects showed less RT interference than did lower WMC subjects on S-S trials but not on S-R trials; moreover, higher WMC subjects showed greater interference in error rates than did lower WMC subjects on S-R trials. Experiment 2A did not, however, replicate the significant three-way interaction among WMC, S-S interference, and S-R interference. We acknowledge this limitation, but argue that reproducing the overall dissociative pattern here, with consistent parameter estimates across experiments (Experiment 1, WMC \times S-S = -7 ms and WMC \times S-R = -3 ms; Experiment 2A WMC \times S-S = -4 ms and WMC \times S-R = -1 ms), constitutes a successful replication. In contrast, in Experiment 2B, with a greater proportion of congruent trials that put a premium on goal maintenance, higher WMC subjects resolved interference better than did lower WMC subjects on both S-S and S-R trials. These findings suggest that when cognitive conflict resolution processes can be isolated from goal maintenance abilities, having a higher WMC is beneficial for resolving interference close to the beginning of information-processing (i.e., at stimulus identification or selection), but less so when interference occurs with the action to be performed (i.e., at response selection). Moreover, in situations in which goal maintenance abilities are especially important (Experiment 2B), higher WMC subjects show generalized performance benefits across conflict types.

Delta plots of the data from Experiment 2A data provided evidence that WMC-related differences in S-S interference were not localized to a specific portion of RT distribution; just as in Experiment 1, higher WMC subjects did not perform better than lower WMC subjects because of particular control abilities engaged when they were responding especially quickly or slowly. In contrast, in Experiment 2B, the S-S delta plots showed a pattern consistent with the ones observed by Unsworth et al. (2012), where WMC-related differences in performance increased with response

times. Unsworth et al. interpreted this pattern to indicate that WMC variation is related to goal maintenance abilities, with lower WMC subjects showing evidence of their lapses of goal maintenance in the slower trials (this finding is consistent with examinations of relations between WMC and ex-Gaussian RT distributions where WMC has been found to be more strongly related to performance on the slowest trials; McVay & Kane, 2012b; Schmiedek, Oberauer, Wilhelm, Süß, & Wittman, 2007; Unsworth, Redick, Lakey, & Young, 2010).

The S-R delta plot in Experiment 2A looked much like that from Experiment 1, with no significant separation between WMC terciles. In contrast, the S-R delta plot in Experiment 2B seemed to show consistent but modest separation between the higher and lower WMC terciles, with interference becoming greater for everyone as RTs increased. Our analysis of individual differences on these binned S-R difference scores confirmed that interference did increase as RTs got longer, but WMC did not significantly predict these difference scores, or their changes over bins. Therefore, on one hand, Experiment 2B showed that, in a high-congruency task, WMC predicted S-R interference in RTs. This is consistent with an interpretation of WMC-related differences in goal maintenance abilities and it is precisely what motivated our proportioncongruency manipulation in Experiment 2. On the other hand, the WMC effect on S-R interference was not confirmed by the LMM conducted on the binned data. To further assess the strength of the WMC by S-R interference interaction in Experiment 2B, we compared this interaction to the nonsignificant WMC × S-R interactions in Experiment 1 and Experiment 2A. In a LMM on all correct S-R trials, with experiment, WMC, and congruency as predictors, the Experiment 2B significant interaction between WMC and S-R was not significantly different from the nonsignificant interactions observed in Experiments 1 (t = 1.7) or 2A (t = 1.6). Therefore, although the significant WMC × S-R interference interaction is consistent with our a priori hypothesis (and dual-factor conceptions of cognitive control; e.g., Braver et al., 2007; Engle & Kane, 2003), we interpret it cautiously in light of the delta plots and the cross-experiment analysis. Future replications of this effect will be needed to estimate its magnitude and generality.

Our examination of congruency sequence effects in both Experiment 2A and 2B yielded results mostly consistent with prior reports from this task (Funes et al., 2010a, 2010b), where the control processes initiated from a previous incongruent trial only affected performance on the current trial when the same conflict type repeated (although in Experiment 2A we found a small and significant general carryover effect, -6 ms, that was dwarfed by the effect when the conflict type repeated, -40 ms). Indeed, most studies that have combined two conflict types have found that the cognitive control initiated by an incongruent trial is specific to the particular conflict elicited by that trial (Egner et al., 2007; Funes et al., 2010a, 2010b; Kiesel, Kunde, & Hoffmann, 2006; Notebaert & Verguts, 2008; Verbruggen et al., 2005; Wendt, Kluwe, & Peters, 2006; but see Freitas & Clark, 2015).

WMC did not moderate any of the congruency-sequence effects examined in Experiments 2A or 2B (or Experiment 1), indicating that WMC did not affect the reactive adjustments to control that subjects made following the processing of either S-S or S-R conflict trials. These null WMC effects confirm those reported by Meier and Kane (2013), who examined Stroop task performance (reflecting combined S-S and S-R conflict), by Unsworth et al.

(2012), who examined both Stroop and flanker task performance (the latter reflecting primarily S-S conflict), and by Keye et al. (2009), who also did not detect a relationship in a flanker task. However, we note that our null WMC effects are inconsistent with two S-R-conflict-related findings: Keye et al. (2009) found a significant relation between WMC and congruency-sequence effects in a vertical Simon task (i.e., S-R trials) with higher WMC subjects showing less trial-to-trial adjustment, and Weldon et al. (2013) reported the same pattern in a horizontal Simon task. Although this collection of S-R findings varied with aspects of the design—null effects here with mixed S-R and S-S trials, and significant WMC effects in Keye et al. and Weldon et al. in pure S-R blocks—it is currently unclear how these designs would differentially affect WMC-related variation (or why design would interact with WMC in S-R but not in S-S conditions).

General Discussion

The primary goal of this project was to add specificity to accounts of WMC-related differences in conflict resolution-and our understanding of the executive control construct—by testing for WMC variation in a single attention-control task that provoked two, potentially dissociable, forms of interference: S-S conflict between relevant and irrelevant stimulus dimensions versus S-R conflict between stimulus and response dimensions. Depending on which forms of conflict were sensitive to WMC-related individual differences, the findings would suggest a role for WMC in either resolving interference relatively early in the information-processing stream, at stimulus identification or selection (indicated by S-S conflict), or relatively late, at response selection (indicated by S-R conflict), or perhaps at both relatively early and late stages. If WMC was predictive of both S-S and S-R conflict resolution, then it may have indicated that WMC affects online conflict resolution processes at a global level (e.g., superior goal maintenance or task approach). For example, higher WMC subjects may better resolve all conflict (both S-S and S-R) because they have the task goal in a more activated state than lower WMC subjects allowing for more efficient (or faster) conflict resolution processes downstream.

Using a task that minimized contributions of goal-maintenance and task-switching abilities by presenting a single goal (attend to arrow shape and ignore arrow location) that was frequently reinforced by conflict trials (Experiments 1 and 2A), we found that higher WMC subjects experienced less S-S interference (in RTs) and more S-R interference (in errors) than did lower WMC subjects. That is, in a scenario where the contribution of goal-neglect to performance was held consistent across the different conflict types by the experimental design, we found a dissociation in WMC's prediction of S-S versus S-R conflict. In contrast, in a similar task that boosted goal-maintenance contributions by presenting 80% congruent trials (and thereby did not externally reinforce the goal of ignoring stimulus location), higher WMC subjects in Experiment 2B were less vulnerable to both S-S and S-R interference than were lower WMC subjects. These results support dual-factor theories of cognitive control (e.g., Braver et al., 2007; Engle & Kane, 2003) - with proactive goal maintenance and reactive conflict resolution representing two key control processes—and add specificity to the account of WMC-control relations by defining a boundary around the association.

WMC and S-S Interference

S-S interference occurred on trials in which subjects pressed one horizontally aligned key for upward-pointing arrows (e.g., the left-positioned key) and another for downward-facing arrows (e.g., the right-positioned key). Horizontally centered arrows located above or below the midline of the screen were either congruent (e.g., up arrow on the up portion of the screen) or incongruent (e.g., up arrow on the down side of the screen) between relevant (arrow direction) and irrelevant stimulus (arrow location) features. S-S interference represented the difference in RTs or errors on incongruent versus congruent trials. WMC did not significantly relate to errors caused by S-S conflict but, in all three experiments (and in both pure S-S trials and combined S-S/S-R trials in Experiment 1), higher WMC subjects exhibited significantly less S-S interference in RTs than did lower WMC subjects. WMC thus appears to affect information processing relatively early in the process, such as during stimulus identification or stimulus selection. It seems, then, that higher WMC subjects are better able than lower WMC subjects to selectively attend to the response-relevant stimulus dimension (here, arrow shape/direction) while limiting processing of the irrelevant stimulus dimension (here, arrow location). The finding that higher WMC subjects are better able than lower WMC subjects to resolve S-S conflict jibes well with previous work that has found performance benefits for higher WMC subjects in other tasks that present S-S interference, for example, in Stroop tasks (Hutchison, 2011; Kane & Engle, 2003; Long & Prat, 2002; Meier & Kane, 2013; Unsworth et al., 2012) and flanker tasks (Heitz & Engle, 2007; Redick & Engle, 2006; Shipstead et al., 2014; but see Keye et al., 2009).

Research on the attentional blink (AB) also fits with our S-S conflict findings. In the AB paradigm, subjects attempt to identify two visual targets (defined by the experimenters) that are presented serially in rapid succession in the same spatial location amid nontargets. Regardless of intervening nontargets, subjects have difficulty reporting the second target when it appears within 200-500 ms of the first (e.g., Broadbent & Broadbent, 1987; Chun & Potter, 1995; Duncan, Ward, & Shapiro, 1994; Reeves & Sperling, 1986). This period of time is the AB. In their review, Dux and Marois (2009) provided evidence that the AB is the product of multiple processes including attentional selection of the target, encoding of the target into working memory, response selection, and the inhibition of distractors. Regarding WMC, Colzato et al. (2007) first documented that subjects who had higher OSPAN scores had smaller ABs (r = -.33), indicating that higher WMC subjects were better able than lower WMC subjects to identify a second target presented closer to the first. However, given the complexity of the AB, the Colzato et al. result did not provide much clarity regarding what higher WMC subjects actually do to achieve this smaller AB.

Fortunately, Arnell and Stubitz (2010) further specified the relation between AB and WMC by having subjects complete a visual WMC task (change detection; Luck & Vogel, 1997) and a task designed to assess how effective subjects are at filtering information out of visual working memory (adapted from Vogel, McCollough, & Machizawa, 2005). Visual WMC was positively related to filtering efficiency, but only filtering efficiency was related to AB, with better filterers showing smaller ABs. The Arnell and Stubitz results suggest that WMC (as measured by

complex span tasks) may be related to the AB because of selective attention processes at work during stimulus identification or selection. That is, lower WMC subjects may permit at least some distractors (on some occasions) to progress through a relatively early stage of processing into a later stage, thereby interfering with the identification and reporting of the second target.

An important question remains: What about complex span tasks allows them to predict the resolution of S-S interference? Do complex span tasks, themselves, present a form of S-S conflict? The interference generated between memory items and the processing task (e.g., letters and equations) does seem more akin to S-S than S-R interference, with the equation mapping onto the irrelevant stimulus dimension and letter onto the relevant stimulus dimension. In the computerized complex span tasks that are popular today (and used here), responses are usually made via a mouse click, therefore there is no overlap—or potential for interference between distractors and responses, suggesting that complex span tasks may present a form of S-S interference. Formal modeling work by Oberauer, Lewandowsky, Farrell, Jarrold, and Greaves (2012) provides evidence that complex span task performance is determined by an interference-resolution control process that removes interfering information from working memory. Perhaps, here, this same control process is active in the complex span tasks and in the S-S/S-R task, but is only effective at either identifying or removing items that interfere with stimulus representations.

WMC and S-R Interference

S-R interference was measured on trials in which irrelevant stimulus location was either congruent or incongruent with the response to be made. For example, if a vertically centered upward arrow appeared on the left side of the screen and a left-key response was assigned to upward arrows, the stimulus location and response were congruent to each other. On trials in which an upward arrow appeared on the right side of the screen, in contrast, the stimulus location (right) was incongruent with the response (left). In Experiments 1 and 2A, higher and lower WMC subjects showed equivalent RT interference on S-R trials (with -3 ms per WMC standard deviation being the largest parameter value), but higher WMC subjects showed significantly greater error interference than did lower WMC subjects.² Although the irrelevant stimulus dimension was arrow location for both S-S and S-R trials, whatever higher WMC subjects were able to do to combat S-S interference was not helpful in resolving S-R interference. Experiment 2B, with its high proportion of congruent trials (80%), yielded a different pattern: Higher WMC subjects showed less RT interference than did lower WMC subjects (-5 ms per WMC standard deviation) and equivalent error interference (but note in a cross-experiment analysis this effect was not significantly different from the WMC-SR effects in Experiments 1 and 2A). The zeroorder correlation between WMC and an aggregated score for S-R interference in Experiment 2B (r = -.17) was of similar magni-

² Here, the zero-order correlations between WMC and an S-R interference score computed from aggregated congruent and incongruent error rates were small and nonsignificant (.03, .09, and .05 for the Experiments 1, 2A, and 2B pure trials). This highlights the utility of modeling error rates as dichotomous outcomes with a logistic function. The logistic function removes the boundaries and compression that is experienced when error rates are very high or low (Dixon, 2008).

tude to those for the S-S trials from Experiments 1, 2A, and 2b ($rs=-.24,\,-.16,\,$ and $-.23,\,$ respectively) while being substantially larger than the correlations between WMC and S-R interference from Experiments 1 and 2A (both rs=-.04). The Experiment 2B results suggest that when goal-maintenance processes are made relevant to task success by the context (here, via a high congruency proportion), WMC will again influence performance in more typical ways, with higher WMC subjects performing best regardless of the conflict type, because they are better able to maintain ready access to task goals.

Two recent studies may shed light on why higher WMC subjects do not outperform lower WMC subjects on S-R conflict trials presented in low-congruency contexts (Wühr & Biebl, 2011; Zhao, Chen, & West, 2010). Both studies examined the effects of a memory load on S-R task performance and reported that memory load reduced the magnitude of S-R conflict effects, supporting a response discrimination account of S-R conflict (Ansorge & Wühr, 2004). This account suggests that S-R conflict is the product of interference between S-R rules (e.g., if the arrow is pointing up, press the left key) held in working memory, and the stimuluslocation codes (left or right) that enter working memory during stimulus processing. (In S-S trials, there is no conflict between left and right response codes and either the location [up or down] and the arrow direction [up or down], making S-S trials fundamentally different from S-R trials; indeed, memory loads tend to increase S-S interference effects [de Fockert, Rees, Frith, & Lavie, 2001; Lavie, Hirst, de Fockert, & Viding, 2004]). So, by the responsediscrimination account, loading WMC prevents the stimulus location codes from accessing working memory and the S-R conflict effect is thereby reduced or eliminated. Perhaps here, in the 50% congruency conditions, higher WMC subjects' performance was not superior to that of lower WMC subjects' on incongruent S-R trials because the higher WMC subjects have additional capacity that allows them to grant stimulus location codes access to their working memory, thereby causing greater interference. As another way of looking at this, lower WMC subjects can be thought of working under a constant working memory load (e.g., Kane & Engle, 2000; Rosen & Engle, 1997) and, thus, experience less conflict because they permit less access to stimulus location codes than do higher WMC subjects. In the 80% congruency condition, however, higher WMC subjects constricted their greater capacity to maintain the task goal thereby occupying the capacity that stimulus location codes entered in the 50% congruency conditions.

Alternatively, the theory of event coding (TEC; e.g., Hommel, 2009; Hommel, Müsseler, Aschersleben, & Prinz, 2001), provides another approach to the dissociation between WMC and S-S/S-R conflict types. Following from selection-for-action theories of attention (e.g., Allport, 1987; Allport, Tipper, & Chmiel, 1985; Neumann, 1987), the TEC framework proposes that perception and action planning rely on a common representational system that (a) codes the features of both external objects and intended actions and (b) temporally binds them into event files (with those features weighted by goal relevance). Moreover, because the targets and effects of actions are external to the actor, action codes (and resulting event files) reflect their distal properties, including outcomes and spatial locations. In our experimental preparation, then, only location along the vertical plane was truly irrelevant to task completion, because it did not define targets and it was not associated with pressing horizontally arranged response keys. Only

controlling S-S conflict thus involved the regulation of processing a truly irrelevant stimulus feature, and only controlling S-S conflict showed evidence of a higher WMC advantage.

Attempts to control S-R conflict, in contrast, which was produced by stimuli presented along the horizontal plane, could not target an "irrelevant" dimension of the stimulus because subjects represented features of the intended action (e.g., press right or left) bound with features of the stimulus for action (e.g., an arrow on the right or left). From this perspective, WMC is not particularly linked to control over S-S conflict, per se, but rather to limiting the processing of task-irrelevant stimulus features. Because S-R conflict arises, at least in our task, from a stimulus dimension that is relevant—if not integral—to action planning (and so, presumably, cannot be blocked without disrupting that very planning), the "distraction control" processes linked to WMC are ineffectual. Indeed, our finding that higher WMC subjects tended to be more accurate than lower WMC subjects on S-R compatible trials suggests that WMC may actually have a slightly positive effect on binding perception-action representations (see Oberauer, 2005, 2009; Oberauer, Süß, Wilhelm, & Sander, 2007). If correct, this view predicts that WMC-related control over S-S conflict would be disrupted if the stimulus distractor dimension (i.e., verticalplane location in our task) was made relevant to target selection and therefore was integral to successful performance. One way to implement this would be to present a distractor arrow just above or below fixation on each S-S trial (where the target is presented further from fixation), so that location features are now required to select the target from the distractor; here we might find that higher WMC subjects no longer demonstrate weaker S-S interference than do lower WMC subjects because there is no longer an irrelevant dimension to ignore.

WMC and Congruency Sequence Effects

Limited prior work has assessed the trial-to-trial dynamics of WMC's association with cognitive control by testing for its moderation of congruency sequence effects (Keye et al., 2009; Meier & Kane, 2013; Unsworth et al., 2012; Weldon et al., 2013). The results have been mixed. Using Stroop tasks, flanker tasks, or both (with both involving S-S conflict), Meier and Kane (2013) and Unsworth et al. (2012) found no association between WMC and congruency sequence effects. In Simon tasks (which only elicit S-R conflict), however, Keye et al. (2009) and Weldon et al. (2013) found that lower WMC subjects exhibited more reactivity to the congruence of the prior trial when processing the current trial. The present Experiments 2A and 2B found no link between WMC and congruency-sequence-effects in either S-S or S-R trials, or in analyses that focused exclusively on trial sequences that repeated or switched conflict types. The discrepancy between the S-R sequence findings here and those in Keye et al. (2009) and Weldon et al. (2013) may be the product of different task approaches cultivated by the mixed S-S/S-R trial presentation we used versus the blocked S-R presentations used previously. In any case, we think it most important that, in the experiments conducted here, there is nothing to suggest that trial-by-trial cognitive-control adjustments in response to previously experienced conflict are responsible for the WMC-related dissociations we found regarding S-S versus S-R conflict.³

Our findings complement recent work that has established boundary conditions for the association between WMC and executive control. Whereas prior research suggested that WMC influenced executive-task performance through goal-maintenance abilities and online conflict resolution processes (e.g., Kane & Engle, 2003), the present study adds specificity by suggesting that WMC impacts conflict-resolution processes by resolving conflict on the front end of information processing (i.e., at stimulus identification or selection), or, according to the TEC theory, by resolving conflict produced by distractors that are wholly task-irrelevant. Considering the work presented here, along with previous boundaryestablishing research examining visual search (Kane et al., 2006; Poole & Kane, 2009; Sobel et al., 2007), congruency-sequence effects (Meier & Kane, 2013; Unsworth et al., 2012) and auditory distraction (Sörqvist et al., 2013), we propose that the relation between WMC and executive control is a complex and nuanced one. The developing nomological network surrounding WMC and executive-control constructs suggests a system of control processes that enhance information processing in conditions that present interference by either gating irrelevant information from being processed, or by efficiently removing the conflicting information from working memory before it impairs response selection—but only for some forms of interference. A front-end, early selection view of WMC-related interference reduction suggests that the association between WMC and ostensible response inhibition tasks, such as go/no-go and antisaccade, is driven by variation in proactive goal-maintenance processes rather than inhibitory ones that operate at response selection (see also McVay & Kane, 2009; Unsworth et al., 2004). Clearly, the evidence presented here does not support a relation between WMC and the resolution of overlap between stimulus and response elements, except under conditions that put a premium on goal maintenance, and thus promote goal neglect in lower WMC subjects.

Conclusions

We examined how individual differences in WMC related to two dissociable types of conflict in an attempt to seek out boundary conditions for the association between WMC and executive control. We were successful at dissociating WMC's influence on the processing of conflict among stimulus and response elements. Our results provide evidence that WMC affects performance on tasks that demand attentional control (or executive attention) early in information processing to encode information into working memory by using control processes that filter out irrelevant information that can interfere with relevant stimulus identification and selection. The control processes used by WMC appear to be less effective in resolving interference that occurs among candidate responses to be made (or among stimulus dimensions that are integral to action planning). In fact, the experiments detailed above provide some evidence that WMC's control processes can actually hinder performance when interference is generated between an overlap between irrelevant stimulus features and their response coding (e.g., as left or right). By revealing the boundaries between WMC and online-conflict resolution, we have arguably pruned the central executive's nomological network.

Future work should determine the generality and robustness of the findings presented here. That is, will S-S/S-R dissociations with WMC be evident in other tasks that present separable S-S and

S-R conflict? A limitation of the present study is that all S-S interference was generated by stimuli along the vertical axis and all S-R interference was generated by stimuli along the horizontal axis, and so it is possible (if unlikely) that WMC is uniquely unrelated to managing responses to stimuli on the horizontal plane (Pratte et al., 2010; Vallesi, Mapelli, Schiff, Amodio, & Umilta, 2005; Wiegand & Wascher, 2005). Future work might assess, for example, whether having subjects respond to right- or left-pointing arrows with upward or downward thrusts of a joystick would similarly produce WMC-related differences in S-S interference (here produced along the horizontal axis, when right-pointing arrows appear to the left of fixation, and vice versa) but not in S-R interference (here produced along the vertical axis, when an arrow direction, e.g., right-pointing, that is assigned to an upward response motion appears below fixation, and vice versa). To assess the generalizability of our findings, then, future work should dissociate S-S and S-R trials from particular spatial locations and orientations.

The work here highlights that all interference is not the same—a point understood by many but nonetheless worth repeating—and consideration must be given to what processes are impacted by specific interference manipulations, especially when examining individual differences. Future investigations that seek to test empirically whether executive attention mediates the relation between WMC and higher order cognition should select at least some cognitive-control tasks that present S-S conflict. We hope that by establishing boundaries around when and where WMC impacts performance, we will eventually be able to explain the WMC and executive control constructs with even sharper resolution.

References

Acosta, E., Jr., & Simon, J. (1976). The effect of irrelevant information on the stages of processing. *Journal of Motor Behavior*, *8*, 181–187. http://dx.doi.org/10.1080/00222895.1976.10735070

Ahmed, L., & de Fockert, J. W. (2012). Focusing on attention: The effects of working memory capacity and load on selective attention. *PLoS ONE*, 7, e43101. http://dx.doi.org/10.1371/journal.pone.0043101

Allport, D. A. (1987). Selection for action: Some behavioural and neurophysiological considerations of attention and action. In H. Heuer & A. F. Sanders (Eds.), *Perspective on perception and action* (pp. 395–419). Hillsdale, NJ: Erlbaum.

Allport, D. A., Tipper, S. P., & Chmiel, N. R. J. (1985). Perceptional integration and postcategorical filtering. In M. I. Posner & O. S. M. Marin (Eds.), *Attention and performance XI* (pp. 107–132). Hillsdale, NJ: Erlbaum.

Anderson, D. E., Vogel, E. K., & Awh, E. (2013). A common discrete resource for visual working memory and visual search. *Psychological Science*, 24, 929–938. http://dx.doi.org/10.1177/0956797612464380

Ansorge, U., & Wühr, P. (2004). A response-discrimination account of the Simon effect. Journal of Experimental Psychology: Human Perception

³ The exact stimulus (i.e., arrow direction and screen location) repeated on 1.4% of trials in Experiment 2A and on 13% of trials in Experiment 2B. We reran all congruency-sequence analyses without these exact-repetition trials. Given the rarity of repetition trials in Experiment 2A, all parameter estimates were almost exactly the same as reported in the original analyses. In Experiment 2B, although some parameter estimates were slightly smaller than those in the initial analyses, there were no changes in statistical significance, including for the (null) associations of congruency-sequence effects with WMC.

- and Performance, 30, 365–377. http://dx.doi.org/10.1037/0096-1523.30 .2.365
- Arnell, K. M., & Stubitz, S. M. (2010). Attentional blink magnitude is predicted by the ability to keep irrelevant material out of working memory. *Psychological Research*, 74, 457–467. http://dx.doi.org/ 10.1007/s00426-009-0265-8
- Baddeley, A. D. (1986). Working memory. London/New York: Oxford University Press.
- Baddeley, A. D. (1996). Exploring the central executive. *Quarterly Journal of Experimental Psychology: Human Experimental Psychology, 49*A, 5–28. http://dx.doi.org/10.1080/713755608
- Barrouillet, P., & Camos, V. (2012). As time goes by: Temporal constraints in working memory. *Current Directions in Psychological Science*, *21*, 413–419. http://dx.doi.org/10.1177/0963721412459513
- Bates, D., Maechler, M., & Bolker, B. (2013). Ime4: Linear mixed-effects models using S4 classes: R package version 0.999999–2 [Computer software]. Retrieved from http://CRAN.R-project.org/package=lme4
- Bleckley, M. K., Durso, F. T., Crutchfield, J. M., Engle, R. W., & Khanna, M. M. (2003). Individual differences in working memory capacity predict visual attention allocation. *Psychonomic Bulletin & Review*, 10, 884–889. http://dx.doi.org/10.3758/BF03196548
- Botvinick, M. M., Braver, T. S., Barch, D. M., Carter, C. S., & Cohen, J. D. (2001). Conflict monitoring and cognitive control. *Psychological Review*, 108, 624–652. http://dx.doi.org/10.1037/0033-295X.108.3.624
- Braver, T. S., Gray, J. R., & Burgess, G. C. (2007). Explaining the many varieties of working memory variation: Dual mechanisms of cognitive control. In A. R. A. Conway, C. Jarrold, M. J. Kane, A. Miyake, & J. N. Towse (Eds.), *Variation in working memory* (pp. 76–106). New York, NY: Oxford University Press.
- Broadbent, D. E., & Broadbent, M. H. (1987). From detection to identification: Response to multiple targets in rapid serial visual presentation. *Perception & Psychophysics*, 42, 105–113. http://dx.doi.org/10.3758/BF03210498
- Bühner, M., König, C., Pick, M., & Krumm, S. (2006). Working memory dimensions as differential predictors of the speed and error aspect of multitasking performance. *Human Performance*, 19, 253–275. http://dx .doi.org/10.1207/s15327043hup1903_4
- Burgess, P. W. (1997). Theory and methodology in executive function research. In P. Rabbitt (Ed.), *Methodology of frontal and executive* function (pp. 81–116). East Sussex, United Kingdom: Psychology Press.
- Campbell, D. T., & Fiske, D. W. (1959). Convergent and discriminant validation by the multitrait–multimethod matrix. *Psychological Bulletin*, *56*, 81–105. http://dx.doi.org/10.1037/h0046016
- Chatham, C. H., Herd, S. A., Brant, A. M., Hazy, T. E., Miyake, A., O'Reilly, R., & Friedman, N. P. (2011). From an executive network to executive control: A computational model of the n-back task. *Journal of Cognitive Neuroscience*, 23, 3598–3619. http://dx.doi.org/10.1162/ jocn_a_00047
- Chun, M. M., & Potter, M. C. (1995). A two-stage model for multiple target detection in rapid serial visual presentation. *Journal of Experimental Psychology: Human Perception and Performance*, 21, 109–127. http://dx.doi.org/10.1037/0096-1523.21.1.109
- Colflesh, G. J., & Conway, A. R. A. (2007). Individual differences in working memory capacity and divided attention in dichotic listening. *Psychonomic Bulletin & Review*, 14, 699–703. http://dx.doi.org/ 10.3758/BF03196824
- Colzato, L. S., Spapé, M., Pannebakker, M. M., & Hommel, B. (2007).
 Working memory and the attentional blink: Blink size is predicted by individual differences in operation span. *Psychonomic Bulletin & Review*, 14, 1051–1057. http://dx.doi.org/10.3758/BF03193090
- Conway, A. R. A., Cowan, N., & Bunting, M. F. (2001). The cocktail party phenomenon revisited: The importance of working memory capacity. *Psychonomic Bulletin & Review*, 8, 331–335. http://dx.doi.org/10.3758/ BF03196169

- Conway, A. R. A., Kane, M. J., Bunting, M. F., Hambrick, D. Z., Wilhelm, O., & Engle, R. W. (2005). Working memory span tasks: A methodological review and user's guide. *Psychonomic Bulletin & Review*, 12, 769–786. http://dx.doi.org/10.3758/BF03196772
- Cronbach, L. J. (1957). The two disciplines of scientific psychology. *American Psychologist*, 12, 671–684. http://dx.doi.org/10.1037/h0043943
- Cronbach, L. J., & Meehl, P. E. (1955). Construct validity in psychological tests. *Psychological Bulletin*, 52, 281–302. http://dx.doi.org/10.1037/ h0040957
- Daneman, M., & Carpenter, P. A. (1980). Individual differences in working memory and reading. *Journal of Verbal Learning and Verbal Behavior*, 19, 450–466. http://dx.doi.org/10.1016/S0022-5371(80)90312-6
- de Fockert, J. W., Rees, G., Frith, C. D., & Lavie, N. (2001). The role of working memory in visual selective attention. *Science*, 291, 1803–1806. http://dx.doi.org/10.1126/science.1056496
- Dixon, P. (2008). Models of accuracy in repeated-measures designs. *Journal of Memory and Language*, 59, 447–456. http://dx.doi.org/10.1016/j.jml.2007.11.004
- Donders, F. C. (1969). On the speed of mental processes. *Acta Psychologica*, 30, 412–431. (Original work published in 1868)
- Duncan, J., Ward, R., & Shapiro, K. (1994, May 26). Direct measurement of attentional dwell time in human vision. *Nature*, 369, 313–315. http:// dx.doi.org/10.1038/369313a0
- Dux, P. E., & Marois, R. (2009). The attentional blink: A review of data and theory. *Attention, Perception, & Psychophysics*, 71, 1683–1700. http://dx.doi.org/10.3758/APP.71.8.1683
- Egner, T. (2007). Congruency sequence effects and cognitive control. Cognitive, Affective, & Behavioral Neuroscience, 7, 380–390. http://dx.doi.org/10.3758/CABN.7.4.380
- Egner, T. (2008). Multiple conflict-driven control mechanisms in the human brain. *Trends in Cognitive Sciences*, 12, 374–380. http://dx.doi.org/10.1016/j.tics.2008.07.001
- Egner, T., Delano, M., & Hirsch, J. (2007). Separate conflict-specific cognitive control mechanisms in the human brain. *NeuroImage*, *35*, 940–948. http://dx.doi.org/10.1016/j.neuroimage.2006.11.061
- Egner, T., & Hirsch, J. (2005). Cognitive control mechanisms resolve conflict through cortical amplification of task-relevant information. *Nature Neuroscience*, 8, 1784–1790. http://dx.doi.org/10.1038/nn1594
- Engle, R. W., & Kane, M. J. (2003). Executive attention, working memory capacity, and a two-factor theory of cognitive control. *Psychology of Learning and Motivation*, 44, 145–199. http://dx.doi.org/10.1016/ S0079-7421(03)44005-X
- Eriksen, B. A., & Eriksen, C. W. (1974). Effects of noise letters upon the identification of a target letter in a nonsearch task. *Perception & Psychophysics*, 16, 143–149. http://dx.doi.org/10.3758/BF03203267
- Freitas, A. L., & Clark, S. L. (2015). Generality and specificity in cognitive control: Conflict adaptation within and across selective-attention tasks but not across selective-attention and Simon tasks. *Psychological Re*search, 79, 143–162.
- Friedman, N. P., Haberstick, B. C., Willcutt, E. G., Miyake, A., Young, S. E., Corley, R. P., & Hewitt, J. K. (2007). Greater attention problems during childhood predict poorer executive functioning in late adolescence. *Psychological Science*, 18, 893–900. http://dx.doi.org/10.1111/j.1467-9280.2007.01997.x
- Friedman, N. P., Miyake, A., Corley, R. P., Young, S. E., Defries, J. C., & Hewitt, J. K. (2006). Not all executive functions are related to intelligence. *Psychological Science*, 17, 172–179. http://dx.doi.org/10.1111/j.1467-9280.2006.01681.x
- Friedman, N. P., Miyake, A., Young, S. E., Defries, J. C., Corley, R. P., & Hewitt, J. K. (2008). Individual differences in executive functions are almost entirely genetic in origin. *Journal of Experimental Psychology: General*, 137, 201–225. http://dx.doi.org/10.1037/0096-3445.137.2.201

- Funes, M. J., Lupiáñez, J., & Humphreys, G. (2010a). Analyzing the generality of conflict adaptation effects. *Journal of Experimental Psychology: Human Perception and Performance*, 36, 147–161. http://dx .doi.org/10.1037/a0017598
- Funes, M. J., Lupiáñez, J., & Humphreys, G. (2010b). Sustained vs. transient cognitive control: Evidence of a behavioral dissociation. *Cognition*, 114, 338–347. http://dx.doi.org/10.1016/j.cognition.2009.10.007
- Hambrick, D. Z., Oswald, F. L., Darowski, E. S., Rench, T. A., & Brou, R. (2010). Predictors of multitasking performance in a synthetic work paradigm. *Applied Cognitive Psychology*, 24, 1149–1167. http://dx.doi.org/10.1002/acp.1624
- Hasher, L., Lustig, C., & Zacks, R. T. (2007). Inhibitory mechanisms and the control of attention. In A. R. A. Conway, C. Jarrold, M. J. Kane, A. Miyake, & J. N. Towse (Eds.), *Variation in working memory* (pp. 227–249). New York, NY: Oxford University Press.
- Heitz, R. P., & Engle, R. W. (2007). Focusing the spotlight: Individual differences in visual attention control. *Journal of Experimental Psychol*ogy: General, 136, 217–240. http://dx.doi.org/10.1037/0096-3445.136.2 .217
- Hommel, B. (1997). Interactions between stimulus-stimulus congruence and stimulus-response compatibility. *Psychological Research*, 59, 248– 260. http://dx.doi.org/10.1007/BF00439302
- Hommel, B. (2009). Action control according to TEC (theory of event coding). *Psychological Research*, 73, 512–526. http://dx.doi.org/ 10.1007/s00426-009-0234-2
- Hommel, B., Müsseler, J., Aschersleben, G., & Prinz, W. (2001). The theory of event coding (TEC): A framework for perception and action planning. *Behavioral and Brain Sciences*, 24, 849–878. http://dx.doi.org/10.1017/S0140525X01000103
- Hutchison, K. A. (2011). The interactive effects of listwide control, itembased control, and working memory capacity on Stroop performance. *Journal of Experimental Psychology: Learning, Memory, and Cogni*tion, 37, 851–860. http://dx.doi.org/10.1037/a0023437
- Kane, M. J., Bleckley, M. K., Conway, A. R. A., & Engle, R. W. (2001).
 A controlled-attention view of working-memory capacity. *Journal of Experimental Psychology: General*, 130, 169–183. http://dx.doi.org/10.1037/0096-3445.130.2.169
- Kane, M. J., Conway, A. R. A., Hambrick, D. Z., & Engle, R. W. (2007).
 Variation in working memory as variation in executive attention and control. In A. R. A. Conway, C. Jarrold, M. J. Kane, A. Miyake, & J. N. Towse (Eds.), *Variation in working memory* (pp. 21–48). New York, NY: Oxford University Press.
- Kane, M. J., & Engle, R. W. (2000). Working-memory capacity, proactive interference, and divided attention: Limits on long-term memory retrieval. *Journal of Experimental Psychology: Learning, Memory, and Cognition*, 26, 336–358. http://dx.doi.org/10.1037/0278-7393.26.2.336
- Kane, M. J., & Engle, R. W. (2003). Working-memory capacity and the control of attention: The contributions of goal neglect, response competition, and task set to Stroop interference. *Journal of Experimental Psychology: General*, 132, 47–70. http://dx.doi.org/10.1037/0096-3445 .132.1.47
- Kane, M. J., Hambrick, D. Z., & Conway, A. R. (2005). Working memory capacity and fluid intelligence are strongly related constructs: Comment on Ackerman, Beier, and Boyle (2005). *Psychological Bulletin*, 131, 66–71.
- Kane, M. J., Hambrick, D. Z., Tuholski, S. W., Wilhelm, O., Payne, T. W., & Engle, R. W. (2004). The generality of working memory capacity: A latent-variable approach to verbal and visuospatial memory span and reasoning. *Journal of Experimental Psychology: General*, 133, 189– 217. http://dx.doi.org/10.1037/0096-3445.133.2.189
- Kane, M. J., Poole, B. J., Tuholski, S. W., & Engle, R. W. (2006). Working memory capacity and the top-down control of visual search: Exploring the boundaries of "executive attention." *Journal of Experimental Psy-*

- chology: Learning, Memory, and Cognition, 32, 749–777. http://dx.doi.org/10.1037/0278-7393.32.4.749
- Keye, D., Wilhelm, O., Oberauer, K., & van Ravenzwaaij, D. (2009). Individual differences in conflict-monitoring: Testing means and covariance hypothesis about the Simon and the Eriksen Flanker task. *Psychological Research*, 73, 762–776. http://dx.doi.org/10.1007/s00426-008-0188-9
- Kiesel, A., Kunde, W., & Hoffmann, J. (2006). Evidence for task-specific resolution of response conflict. *Psychonomic Bulletin & Review*, 13, 800–806. http://dx.doi.org/10.3758/BF03194000
- Kornblum, S. (1992). Dimensional overlap and dimensional relevance in stimulus–response and stimulus–stimulus compatibility. In G. E. Stelmach & J. Requin (Eds.), *Tutorials in motor behavior II* (pp. 743–777). Amsterdam, the Netherlands: Elsevier.
- Kornblum, S. (1994). The way irrelevant dimensions are processed depends on what they overlap with: The case of Stroop- and Simon-like stimuli. *Psychological Research*, 56, 130–135. http://dx.doi.org/10.1007/BF00419699
- Kornblum, S., Hasbroucq, T., & Osman, A. (1990). Dimensional overlap: Cognitive basis for stimulus–response compatibility—A model and taxonomy. *Psychological Review*, 97, 253–270. http://dx.doi.org/10.1037/ 0033-295X.97.2.253
- Kornblum, S., & Lee, J. W. (1995). Stimulus–response compatibility with relevant and irrelevant stimulus dimensions that do and do not overlap with the response. *Journal of Experimental Psychology: Human Per*ception and Performance, 21, 855–875. http://dx.doi.org/10.1037/0096-1523.21.4.855
- Kosslyn, S. M., Cacioppo, J. T., Davidson, R. J., Hugdahl, K., Lovallo, W. R., Spiegel, D., & Rose, R. (2002). Bridging psychology and biology. The analysis of individuals in groups. *American Psychologist*, 57, 341–351. http://dx.doi.org/10.1037/0003-066X.57.5.341
- Kyllonen, P. C., & Stephens, D. L. (1990). Cognitive abilities as determinants of success in acquiring logic skill. *Learning and Individual Differences*, 2, 129–160. http://dx.doi.org/10.1016/1041-6080(90)90020-H
- Lavie, N., Hirst, A., de Fockert, J. W., & Viding, E. (2004). Load theory of selective attention and cognitive control. *Journal of Experimental Psychology: General*, 133, 339–354. http://dx.doi.org/10.1037/0096-3445.133.3.339
- Liston, C., Matalon, S., Hare, T. A., Davidson, M. C., & Casey, B. J. (2006). Anterior cingulate and posterior parietal cortices are sensitive to dissociable forms of conflict in a task-switching paradigm. *Neuron*, 50, 643–653. http://dx.doi.org/10.1016/j.neuron.2006.04.015
- Liu, X., Banich, M. T., Jacobson, B. L., & Tanabe, J. L. (2004). Common and distinct neural substrates of attentional control in an integrated Simon and spatial Stroop task as assessed by event-related fMRI. *Neu-roImage*, 22, 1097–1106. http://dx.doi.org/10.1016/j.neuroimage.2004 .02.033
- Long, D. L., & Prat, C. S. (2002). Working memory and Stroop interference: An individual differences investigation. *Memory & Cognition*, 30, 294–301. http://dx.doi.org/10.3758/BF03195290
- Luck, S. J., & Vogel, E. K. (1997). The capacity of visual working memory for features and conjunctions. *Nature*, 390, 279–281.
- McVay, J. C., & Kane, M. J. (2009). Conducting the train of thought: Working memory capacity, goal neglect, and mind wandering in an executive-control task. *Journal of Experimental Psychology: Learning, Memory, and Cognition*, 35, 196–204. http://dx.doi.org/10.1037/20014104
- McVay, J. C., & Kane, M. J. (2012a). Drifting from slow to "D'oh!": Working memory capacity and mind wandering predict extreme reaction times and executive control errors. *Journal of Experimental Psychology: Learning, Memory, and Cognition, 38*, 525–549. http://dx.doi.org/ 10.1037/a0025896
- McVay, J. C., & Kane, M. J. (2012b). Why does working memory capacity predict variation in reading comprehension? On the influence of mind

- wandering and executive attention. *Journal of Experimental Psychology: General, 141, 302–320.* http://dx.doi.org/10.1037/a0025250
- Meier, M. E., & Kane, M. J. (2013). Working memory capacity and Stroop interference: Global versus local indices of executive control. *Journal of Experimental Psychology: Learning, Memory, and Cognition*, 39, 748–759. http://dx.doi.org/10.1037/a0029200
- Mewaldt, S. P., Connelly, C. L., & Simon, R. (1980). Response selection in choice reaction time: Test of a buffer model. *Memory & Cognition*, 8, 606–611. http://dx.doi.org/10.3758/BF03213780
- Miller, A. E., Watson, J. M., & Strayer, D. L. (2012). Individual differences in working memory capacity predict action monitoring and the error-related negativity. *Journal of Experimental Psychology: Learning, Memory, and Cognition*, 38, 757–763. http://dx.doi.org/10.1037/a0026595
- Miyake, A., & Friedman, N. P. (2012). The nature and organization of individual differences in executive functions: Four general conclusions. *Current Directions in Psychological Science*, 21, 8–14. http://dx.doi.org/10.1177/0963721411429458
- Miyake, A., Friedman, N. P., Emerson, M. J., Witzki, A. H., Howerter, A., & Wager, T. D. (2000). The unity and diversity of executive functions and their contributions to complex "frontal lobe" tasks: A latent variable analysis. *Cognitive Psychology*, 41, 49–100. http://dx.doi.org/10.1006/ cogp.1999.0734
- Morey, C. C., Elliott, E. M., Wiggers, J., Eaves, S. D., Shelton, J. T., & Mall, J. T. (2012). Goal-neglect links Stroop interference with working memory capacity. *Acta Psychologica*, 141, 250–260. http://dx.doi.org/10.1016/j.actpsy.2012.05.013
- Neumann, O. (1987). Beyond capacity: A functional view of attention. In H. Heuer & A. F. Sanders (Eds.), *Perspectives on perception and action* (pp. 361–394). Hillsdale, NJ: Erlbaum.
- Norman, D. A., & Shallice, T. (1986). Attention to action: Willed and automatic control of behavior. In R. J. Davidson, G. E. Schwartz, & D. Shapiro (Eds.), Consciousness and self-regulation: Advances in research and theory (vol. 4, pp. 1–18). New York: Plenum Press.
- Notebaert, W., & Verguts, T. (2008). Cognitive control acts locally. *Cognition*, 106, 1071–1080. http://dx.doi.org/10.1016/j.cognition.2007.04 .011
- Oberauer, K. (2005). Binding and inhibition in working memory: Individual and age differences in short-term recognition. *Journal of Experimental Psychology: General*, 134, 368–387. http://dx.doi.org/10.1037/0096-3445.134.3.368
- Oberauer, K. (2009). Design for a working memory. *Psychology of Learning and Motivation*, *51*, 45–100. http://dx.doi.org/10.1016/S0079-7421(09)51002-X
- Oberauer, K., Lewandowsky, S., Farrell, S., Jarrold, C., & Greaves, M. (2012). Modeling working memory: An interference model of complex span. *Psychonomic Bulletin & Review*, 19, 779–819. http://dx.doi.org/10.3758/s13423-012-0272-4
- Oberauer, K., Schulze, R., Wilhelm, O., & Süß, H. M. (2005). Working memory and intelligence—Their correlation and their relation: Comment on Ackerman, Beier, and Boyle (2005). *Psychological Bulletin*, 131, 61–65. http://dx.doi.org/10.1037/0033-2909.131.1.61
- Oberauer, K., Süß, H.-M., Wilhelm, O., & Sander, N. (2007). Individual differences in working memory capacity and reasoning ability. In A. R. A. Conway, C. Jarrold, M. J. Kane, A. Miyake, & J. Towse (Eds.), *Variation in working memory* (pp. 49–75). New York, NY: Oxford University Press.
- Poole, B. J., & Kane, M. J. (2009). Working-memory capacity predicts the executive control of visual search among distractors: The influences of sustained and selective attention. *The Quarterly Journal of Experimental Psychology: Human Experimental Psychology*, 62, 1430–1454. http:// dx.doi.org/10.1080/17470210802479329
- Pratte, M. S., Rouder, J. N., Morey, R. D., & Feng, C. (2010). Exploring the differences in distributional properties between Stroop and Simon

- effects using delta plots. Attention, Perception, & Psychophysics, 72, 2013–2025. http://dx.doi.org/10.3758/APP.72.7.2013
- Proctor, R. W., Miles, J. D., & Baroni, G. (2011). Reaction time distribution analysis of spatial correspondence effects. *Psychonomic Bulletin & Review*, 18, 242–266. http://dx.doi.org/10.3758/s13423-011-0053-5
- Proctor, R. W., & Vu, K. L. (2003). Human information processing: An overview for human-computer interaction. In J. A. Asko & A. Sears (Eds.), The human-computer interaction handbook: Fundamentals, evolving techniques, and emerging applications (pp. 35–51). Mahwah, NJ: Erlbaum.
- R Development Core Team. (2013). R: A language and environment for statistical computing. Vienna, Austria: R Foundation for Statistical Computing. Retrieved from http://www.R-project.org/
- Redick, T. S., Broadway, J. M., Meier, M. E., Kuriakose, P. S., Unsworth, N., Kane, M. J., & Engle, R. W. (2012). Measuring working memory capacity with automated complex span tasks. *European Journal of Psychological Assessment*, 28, 164–171. http://dx.doi.org/10.1027/ 1015-5759/a000123
- Redick, T. S., Calvo, A., Gay, C. E., & Engle, R. W. (2011). Working memory capacity and go/no-go task performance: Selective effects of updating, maintenance, and inhibition. *Journal of Experimental Psychol*ogy: Learning, Memory, and Cognition, 37, 308–324. http://dx.doi.org/ 10.1037/a0022216
- Redick, T. S., & Engle, R. W. (2006). Working memory capacity and attention network test performance. Applied Cognitive Psychology, 20, 713–721. http://dx.doi.org/10.1002/acp.1224
- Reeves, A., & Sperling, G. (1986). Attention gating in short-term visual memory. *Psychological Review*, 93, 180–206. http://dx.doi.org/10.1037/ 0033-295X.93.2.180
- Ridderinkhof, K. R., van den Wildenberg, W. P., Wijnen, J., & Burle, B. (2004). Response inhibition in conflict tasks is revealed in delta plots. In M. I. Posner (Ed.), *Cognitive neuroscience of attention* (pp. 369–377). New York, NY, US: Guilford Press.
- Rosen, V. M., & Engle, R. W. (1997). The role of working memory capacity in retrieval. *Journal of Experimental Psychology: General*, 126, 211–227. http://dx.doi.org/10.1037/0096-3445.126.3.211
- Schmiedek, F., Oberauer, K., Wilhelm, O., Süß, H. M., & Wittmann, W. W. (2007). Individual differences in components of reaction time distributions and their relations to working memory and intelligence. *Journal of Experimental Psychology: General*, 136, 414–429. http://dx.doi.org/10.1037/0096-3445.136.3.414
- Shipstead, Z., Lindsey, D. R. B., Marshall, R. L., & Engle, R. W. (2014). The mechanisms of working memory capacity: Primary memory, secondary memory, and attention control. *Journal of Memory and Language*, 72, 116–141. http://dx.doi.org/10.1016/j.jml.2014.01.004
- Shute, V. J. (1991). Who is likely to acquire programming skills? *Journal of Educational Computing Research*, 7, 1–24. http://dx.doi.org/10.2190/VQJD-T1YD-5WVB-RYPJ
- Simmons, J. P., Nelson, L. D., & Simonsohn, U. (2011). False-positive psychology: Undisclosed flexibility in data collection and analysis allows presenting anything as significant. *Psychological Science*, 22, 1359–1366. http://dx.doi.org/10.1177/0956797611417632
- Simmons, J. P., Nelson, L. D., & Simonsohn, U. (2012). A 21 word solution. Dialogue: The Official Newsletter of the Society for Personality and Social Psychology, 26, 4–7.
- Simon, J. R. (1982). Effect of any auditory stimulus on the processing of a visual stimulus under single- and dual-tasks conditions. Acta Psychologica, 51, 61–73. http://dx.doi.org/10.1016/0001-6918(82)90019-1
- Simon, J. R., Acosta, E., Mewaldt, S. P., & Speidel, C. R. (1976). The effect of an irrelevant directional cue on choice reaction time: Duration of the phenomenon and its relation to stages of processing. *Attention*, *Perception*, & *Psychophysics*, 19, 16–22. http://dx.doi.org/10.3758/ BF03199380

Simon, J. R., & Small, A. M., Jr.. (1969). Processing auditory information: Interference from an irrelevant cue. *Journal of Applied Psychology*, *53*, 433–435. http://dx.doi.org/10.1037/h0028034

- Sobel, K. V., Gerrie, M. P., Poole, B. J., & Kane, M. J. (2007). Individual differences in working memory capacity and visual search: The roles of top-down and bottom-up processing. *Psychonomic Bulletin & Review*, 14, 840–845. http://dx.doi.org/10.3758/BF03194109
- Sörqvist, P., Marsh, J. E., & Nöstl, A. (2013). High working memory capacity does not always attenuate distraction: Bayesian evidence in support of the null hypothesis. *Psychonomic Bulletin & Review*, 20, 897–904. http://dx.doi.org/10.3758/s13423-013-0419-y
- Stroop, J. R. (1935). Studies of interference in serial verbal reactions. Journal of Experimental Psychology, 18, 643–662. http://dx.doi.org/ 10.1037/b0054651
- Towse, J. N., & Houston-Price, C. M. T. (2001). Reflections on the concept of the central executive. In J. Andrade (Ed.), Working memory in perspective (pp. 240–260). East Sussex, United Kingdom: Psychology Press. http://dx.doi.org/10.4324/9780203194157_chapter_11
- Underwood, B. J. (1975). Individual differences as a crucible in theory construction. American Psychologist, 30, 128–134. http://dx.doi.org/ 10.1037/h0076759
- Unsworth, N., & Engle, R. W. (2007a). On the division of short-term and working memory: An examination of simple and complex span and their relation to higher order abilities. *Psychological Bulletin*, 133, 1038– 1066. http://dx.doi.org/10.1037/0033-2909.133.6.1038
- Unsworth, N., & Engle, R. W. (2007b). The nature of individual differences in working memory capacity: Active maintenance in primary memory and controlled search from secondary memory. *Psychological Review*, 114, 104–132. http://dx.doi.org/10.1037/0033-295X.114.1.104
- Unsworth, N., Heitz, R. P., Schrock, J. C., & Engle, R. W. (2005). An automated version of the operation span task. *Behavior Research Meth*ods, 37, 498–505. http://dx.doi.org/10.3758/BF03192720
- Unsworth, N., Redick, T. S., Heitz, R. P., Broadway, J. M., & Engle, R. W. (2009). Complex working memory span tasks and higher order cognition: A latent-variable analysis of the relationship between processing and storage. *Memory*, 17, 635–654. http://dx.doi.org/10.1080/09658210902998047
- Unsworth, N., Redick, T. S., Lakey, C. E., & Young, D. L. (2010). Lapses in sustained attention and their relation to executive control and fluid abilities: An individual differences investigation. *Intelligence*, 38, 111– 122. http://dx.doi.org/10.1016/j.intell.2009.08.002
- Unsworth, N., Redick, T. S., Spillers, G. J., & Brewer, G. A. (2012).
 Variation in working memory capacity and cognitive control: Goal maintenance and microadjustments of control. The Quarterly Journal of Experimental Psychology, 65, 326–355. http://dx.doi.org/10.1080/17470218.2011.597865
- Unsworth, N., Schrock, J. C., & Engle, R. W. (2004). Working memory capacity and the antisaccade task: Individual differences in voluntary saccade control. *Journal of Experimental Psychology: Learning, Mem*ory, and Cognition, 30, 1302–1321. http://dx.doi.org/10.1037/0278-7393.30.6.1302
- Unsworth, N., & Spillers, G. J. (2010). Working memory capacity: Attention control, secondary memory, or both? A direct test of the dual-component model. *Journal of Memory and Language*, 62, 392–406. http://dx.doi.org/10.1016/j.jml.2010.02.001
- Unsworth, N., Spillers, G. J., Brewer, G. A., & McMillan, B. (2011). Attention control and the antisaccade task: A response time distribution

- analysis. *Acta Psychologica*, 137, 90–100. http://dx.doi.org/10.1016/j .actpsy.2011.03.004
- Vallesi, A., Mapelli, D., Schiff, S., Amodio, P., & Umiltà, C. (2005).
 Horizontal and vertical Simon effect: Different underlying mechanisms?
 Cognition, 96, B33–B43. http://dx.doi.org/10.1016/j.cognition.2004.11
 .009
- Van der Molen, M. W., & Keuss, P. J. G. (1981). Response selection and the processing of auditory intensity. *The Quarterly Journal of Experimental Psychology: Human Experimental Psychology, 33A*, 177–184. http://dx.doi.org/10.1080/14640748108400784
- Verbruggen, F., Liefooghe, B., Notebaert, W., & Vandierendonck, A. (2005). Effects of stimulus–stimulus compatibility and stimulus–response compatibility on response inhibition. *Acta Psychologica, 120*, 307–326. http://dx.doi.org/10.1016/j.actpsy.2005.05.003
- Vogel, E. K., & Awh, E. (2008). How to exploit diversity for scientific gain using individual differences to constrain cognitive theory. *Current Di*rections in *Psychological Science*, 17, 171–176. http://dx.doi.org/ 10.1111/j.1467-8721.2008.00569.x
- Vogel, E. K., McCollough, A. W., & Machizawa, M. G. (2005, November 24). Neural measures reveal individual differences in controlling access to working memory. *Nature*, 438, 500–503. http://dx.doi.org/10.1038/nature04171
- Weldon, R. B., Mushlin, H., Kim, B., & Sohn, M. H. (2013). The effect of working memory capacity on conflict monitoring. *Acta Psychologica*, 142, 6–14. http://dx.doi.org/10.1016/j.actpsy.2012.10.002
- Wendt, M., Kluwe, R. H., & Peters, A. (2006). Sequential modulations of interference evoked by processing task-irrelevant stimulus features. *Journal of Experimental Psychology: Human Perception and Perfor*mance, 32, 644–667. http://dx.doi.org/10.1037/0096-1523.32.3.644
- Wiegand, K., & Wascher, E. (2005). Dynamic aspects of stimulus–response correspondence: Evidence for two mechanisms involved in the Simon effect. *Journal of Experimental Psychology: Human Perception and Performance*, 31, 453–464. http://dx.doi.org/10.1037/0096-1523.31.3.453
- Wilhelm, O., & Oberauer, K. (2006). Why are reasoning ability and working memory capacity related to mental speed? An investigation of stimulus–response compatibility in choice reaction time tasks. European Journal of Cognitive Psychology, 18, 18–50. http://dx.doi.org/10.1080/ 09541440500215921
- Wühr, P., & Biebl, R. (2011). The role of working memory in spatial S-R correspondence effects. *Journal of Experimental Psychology: Human Perception and Performance*, 37, 442–454. http://dx.doi.org/10.1037/a0020563
- Young, S. E., Friedman, N. P., Miyake, A., Willcutt, E. G., Corley, R. P., Haberstick, B. C., & Hewitt, J. K. (2009). Behavioral disinhibition: Liability for externalizing spectrum disorders and its genetic and environmental relation to response inhibition across adolescence. *Journal of Abnormal Psychology*, 118, 117–130. http://dx.doi.org/10.1037/a0014657
- Zhao, X., Chen, A., & West, R. (2010). The influence of working memory load on the Simon effect. *Psychonomic Bulletin & Review*, 17, 687–692. http://dx.doi.org/10.3758/PBR.17.5.687

Received October 7, 2013
Revision received April 24, 2015
Accepted April 27, 2015